



### Contents

#### DallFlex system

Overview 4

DallFlex drain body 6

DallFlex shower underlay 8

#### Shower channel family

CeraFloor Select 10

CeraWall Select 16

CeraWall Individual 20

CeraFloor Pure 24

CeraWall Pure 28

Zentrix 32

CeraNiveau 36

Cleaning 40

Order overview 42

Product range 50

Service 82

# With the DallFlex system we have set a new benchmark

1 drain body, 7 shower channels, more than 100 possible variations

At the start of the Millenium Dallmer rocked the bathroom drainage world by showing a shower waste could be beautiful as well as functional. It was called 'Design'. 7 years later, CeraLine showed bathroom designers and their discerning clients that a channel need not look 'industrial' to drain a shower effectively.

And now, the DallFlex system has once again caught the mood of the moment with another cutting edge creation - or, rather, 7 different creations.

Two central points have since changed the bathroom: firstly, DallFlex has made cleaning the shower channel very simple – a major plus for hygiene and comfort. The channel is simply wiped clean and any dirt

in the fully removable trap insert can be quickly rinsed off without any fuss. And secondly, DallFlex has pioneered the option of a single platform able to accommodate a wide range of shower channels, so that options can be tailored to individual taste and budget.

No other drainage system currently offers the same level of versatility and flexibility.

So let your imagination run wild and take a closer look at the many advantages our system offers. And should you have any further queries, please feel free to call us on +49 2932 96160 or our British specialist team on +44 1787 248244.

# The **DallFlex** system at a glance

#### Key features of the DallFlex system family:

- Very simple cleaning for optimum hygiene
- Functional and elegant thanks to customisable precision-fit option
- Reliable waterproofing with tool-free click-in DallFlex sealing sleeve
- Subtle product details, such as subsequent fine-positioning in all horizontal directions
- Multi-award-winning design



#### DallFlex – a drain body that always fits

One drain body used with seven shower channels — DallFlex offers stylish and easy-to-install solutions for virtually every structural situation.

4

#### DallFlex shower underlay – with DallFlex drain body and integrated slope



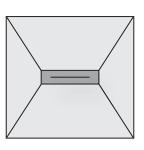


DallFlex Floor suitable for CeraFloor shower channels





DallFlex Wall suitable for CeraWall and CeraFloor shower channels






DallFlex Compact suitable for Zentrix and CeraNiveau shower channels

#### Floor and wall shower channels:



CeraFloor Select



CeraWall Select



CeraWall Individual



CeraFloor Pure



CeraWall Pure

#### Compact shower channels:



Zentrix



CeraNiveau

# DallFlex drain body




#### Key features of the DallFlex drain body:

- Installation in the screed, can be freely positioned against the wall or in the rest of the floor depending on preference
- Universal drain body with removable trap insert and unique click-in sealing sleeve
- For installation with CeraFloor Select, CeraWall Select, CeraWall Individual, CeraFloor Pure, CeraWall Pure, Zentrix and CeraNiveau shower channels

Mounting stands for acoustic decoupling and height adjustment

Flexible sealing sleeve for bonded waterproofing as per the ZDB data sheet and liquid waterproofing




#### Technical information

wastewater pipe

Build-in heights: 65 mm or 90 mm Drainage rates: 0.5 l/s - 1.6 l/s \*

Certified sound insulation in accordance with DIN 4109

and VDI 4100



Installation example of DallFlex drain body with CeraWall Select

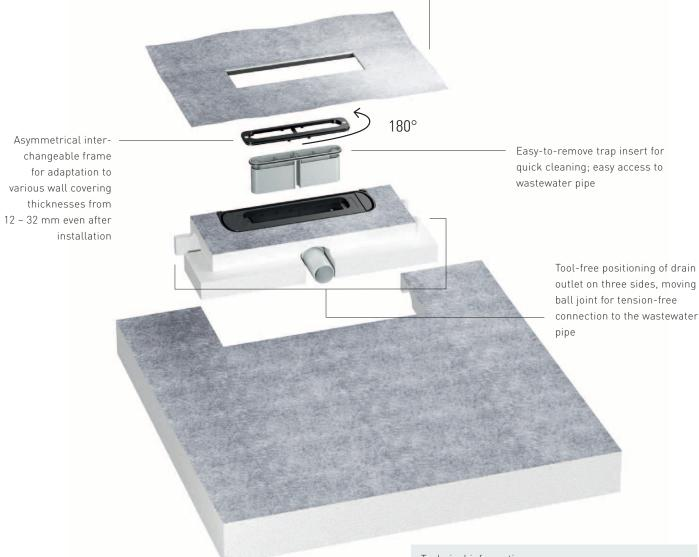


# DallFlex shower underlay

#### Key features of the DallFlex shower underlay:

- Pre-sloped, top side reinforced with glass fibre fabric and lined with waterproof fleece
- Suitable for wheelchairs if tile size  $> 5 \times 5$  cm
- DallFlex drain body system with removable trap insert and click-in sealing sleeve
- For installation with CeraFloor Select, CeraWall Select, CeraWall Individual, CeraFloor Pure, CeraWall Pure, Zentrix and CeraNiveau shower channels


Flexible sealing sleeve for bonded waterproofing as per the ZDB data sheet and liquid waterproofing



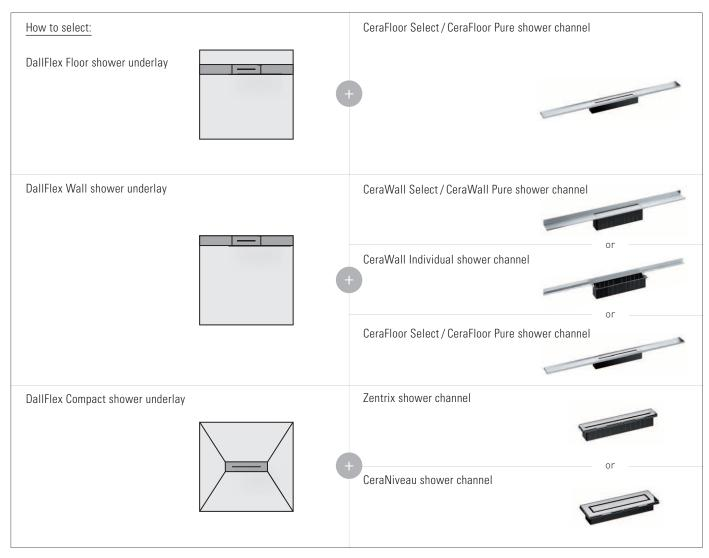
#### Technical information

Build-in heights: from 75 mm (incl. drain body system) Drainage rates: 0.5 l/s - 0.8 l/s \* Certified sound insulation in accordance with DIN 4109 and VDI 4100

 $\ensuremath{^{*}}$  depending on the drain version and connection type



Installation example of DallFlex Compact shower underlay with CeraNiveau







# **CeraFloor Select**









#### CeraFloor Select, the innovation

Modern bathrooms are a reflection of the needs and desires of the user. Open and generously sized design of level-access showers are a sign of good taste, which is why we designed the CeraFloor Select shower channel, a system that develops its full effect over the surface area.













# Finish options













- 1. Solid 6-mm stainless steel strip
- 2. Void-free laying in the adhesive bed
- 3. DallFlex sealing sleeve
- 4. Bonded waterproofing



At dallmer.de/en/videocenter/, you will find a video which clearly shows just how easy it is to install CeraFloor.

#### Technical information


Build-in heights with DallFlex drain body: 65 mm or 90 mm

Build-in heights with DallFlex shower underlay: from 80 mm  $\,$ 

Drainage rates: 0.5 l/s - 0.83 l/s\*

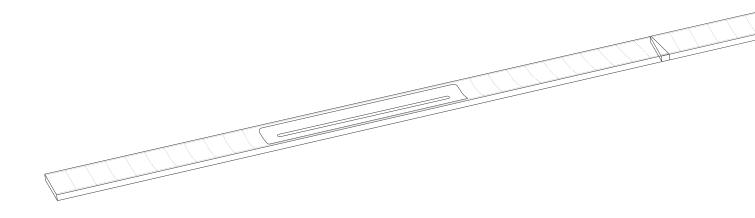
Suitable for floor finish of 10 - 32 mm and wall finish of 12 - 24 mm (including adhesive bed).

Lengths: 800 – 1500 mm, lengths above 1600 mm to be realised by combination of several CeraFloor shower channels.





# CeraFloor Select — with series connection




#### One step ahead

Whether in a hotel or spa, CeraFloor Select is the perfect choice for the drainage of large spa complexes and the all-round water drainage of pool areas.

In changing rooms, a row of showers can be created simply and stylishly. Everything is possible with CeraFloor Select thanks to its series connection system.

#### Installation of CeraFloor Select with lengths above 1600 mm

Lengths above 1600 mm to be realised by combination of several CeraFloor shower channels.







# **CeraWall Select**









#### CeraWall Select brings out the design of the bathroom

CeraWall Select visually accentuates the integrated drainage in level-access showers. Nothing is hidden away; even the functionality is emphasised through the use of high-quality materials. The shower area is defined by a sharp edge which also creates a visual link to the wall. Water is drained away reliably via an integral cross slope.























- 1. Solid 5mm stainless steel L-profile
- 2. Void-free laying in the adhesive bed
- 3. Bonded waterproofing
- 4. Self-adhesive safety tape S 3 with cut-resistant stainless steel mesh and sound insulation
- 5. DallFlex sealing sleeve



At dallmer.de/en/videocenter/, you will find a video which clearly shows just how easy it is to install CeraWall.

#### Technical information

Build-in heights with DallFlex drain body:

65 mm or 90 mm

Build-in heights with DallFlex shower underlay:

from 85 mm

Drainage rates: 0.54 l/s - 1.45 l/s\*

Suitable for floor finish of 10 – 24 mm and wall finish of 12 – 24 mm (including adhesive bed), (for CeraWall

Select N 24 – 32 mm) Lengths: 800 – 2000 mm



**CeraWall Individual.** The 'barely there' shower channel discretely placed in the wall/floor joint.





# CeraWall Individual





#### CeraWall Individual blends perfectly

Integrated within the narrow wall-floor joint, this shower channel is almost invisible.
















- 1. Stainless steel J-section
- 2. Void-free laying in the adhesive bed
- 3. Bonded waterproofing
- 4. Self-adhesive safety tape S 3 with cut-resistant stainless steel mesh and sound insulation



At dallmer.de/en/videocenter/, you will find a video which clearly shows just how easy it is to install CeraWall.

#### Technical information

Build-in heights with DallFlex drain body:

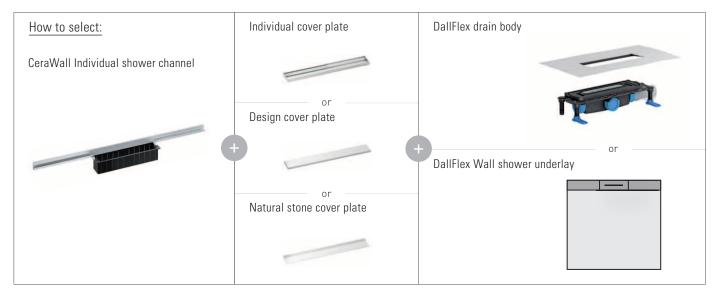
65 mm or 90 mm

Build-in heights with DallFlex shower underlay:

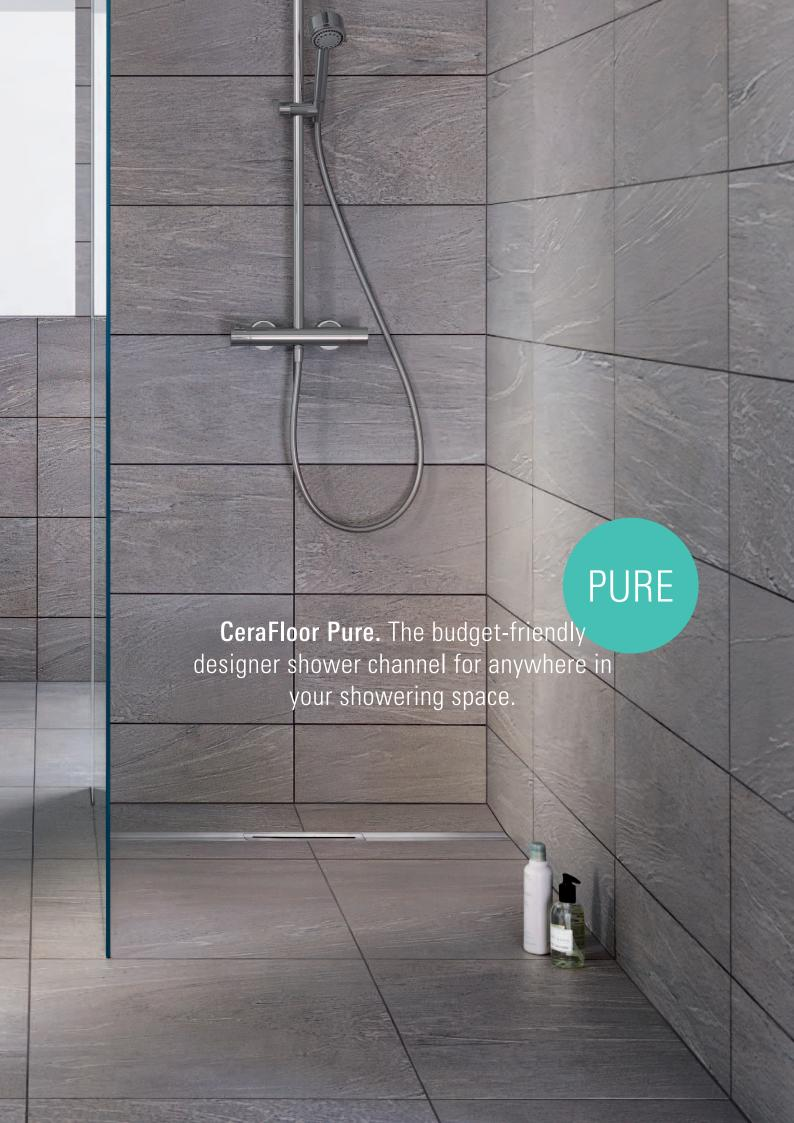
from 85 mm

Drainage rates: 0.6 l/s - 1.6 l/s\*Suitable for floor and wall finish of 12 – 24 mm (incl. adhesive bed), (for CeraWall Individual N 24 – 32 mm)

Lengths: 800 – 2000 mm







# **CeraFloor Pure**



#### CeraFloor Pure, simply innovative

CeraFloor Pure has all the quality features of a true Dallmer shower channel and is ideal for those working on a budget. The shower channel in modern stainless steel design is ultra-easy to clean and both functional and elegant, thanks to its customisable precision-fit option.







Very simple cleaning





Position in the shower



Position in the shower

No sloped side

#### Material

1.5-mm stainless steel





- 1. 1.5-mm sloped stainless steel
- 2. Void-free laying in the adhesive bed
- 3. DallFlex sealing sleeve
- 4. Bonded waterproofing



At dallmer.de/en/videocenter/, you will find a video which clearly shows just how easy it is to install CeraFloor.

#### Technical information

Build-in heights with DallFlex drain body:

65 mm or 90 mm


 $\label{prop:build-in-heights} \textbf{Build-in-heights-with-DallFlex-shower-underlay:}$ 

from 80 mm

Drainage rates: 0.5 l/s - 0.83 l/s\*

Suitable for floor finish of 12 – 32 mm and wall finish of


12 – 24 mm (including adhesive bed). Lengths: 900 mm, 1000 mm, 1200 mm







# **CeraWall Pure**



#### CeraWall Pure – a touch of lightness

CeraWall Pure in stainless steel design adds a new and modern touch to any bathroom. This budget-friendly shower channel installed against the wall has all the key features of the DallFlex family. Amongst other things, it is extremely easy to clean and the tool-free, click-in DallFlex sealing sleeve ensures reliable waterproofing.











#### Material

1.5-mm stainless steel





- 1. 1.5-mm sloped stainless steel
- 2. Void-free laying in the adhesive bed
- 3. Bonded waterproofing
- 4. Self-adhesive sound insulation
- 5. DallFlex sealing sleeve



At dallmer.de/en/videocenter/, you will find a video which clearly shows just how easy it is to install CeraWall.

#### Technical information

Build-in heights with DallFlex drain body:

65 mm or 90 mm

Build-in heights with DallFlex shower underlay:

from 85 mm

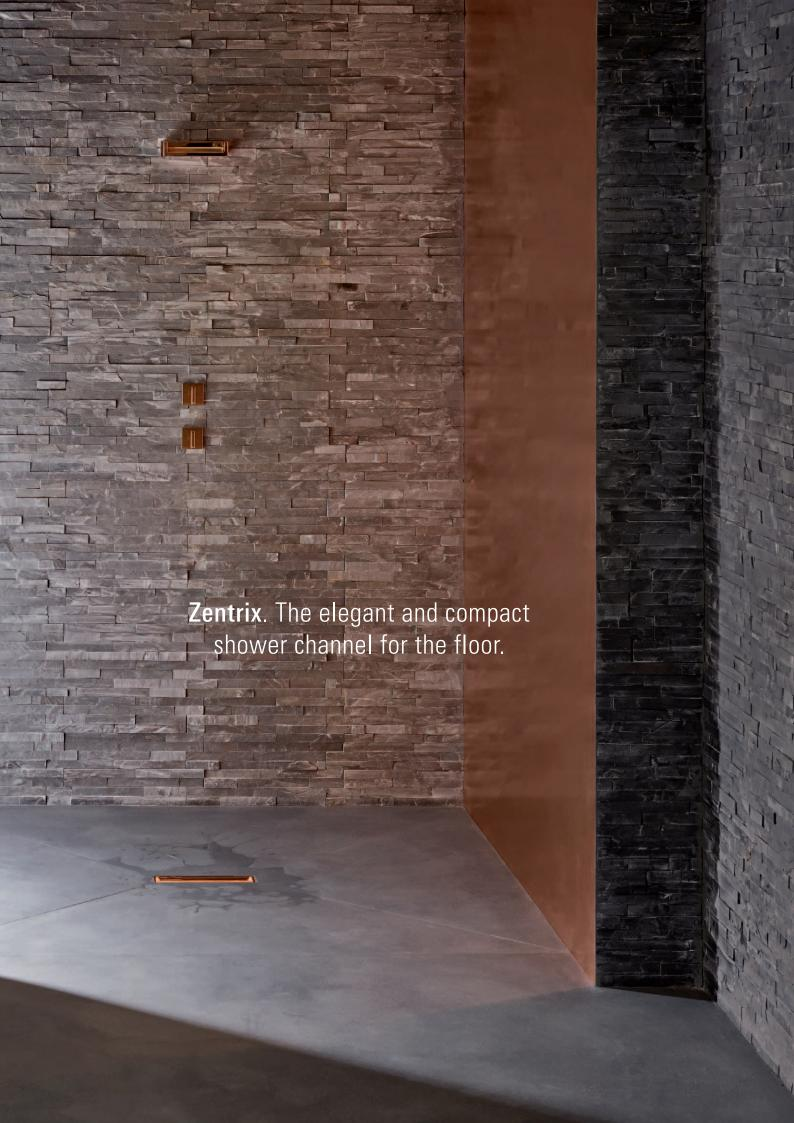
Drainage rates: 0.54 l/s – 0.83 l/s\*

Suitable for floor finish of 12 – 32 mm and wall finish

of 12 – 24 mm (including adhesive bed). Lengths: 900 mm, 1000 mm, 1200 mm















#### Zentrix sets an example

With its sculpted design, Zentrix perfectly combines form and functionality. The solid stainless steel cover plate opens up inwards with a soft curve to form a discrete slit through which the water drains away.







Very simple cleaning



Position in the shower

Finish options

Satin stainless steel



Polished stainless steel



PVD-coated, anthracite, matt



PVD-coated, rose gold, matt



PVD-coated, brass, matt





- 1. Stainless steel cover plate
- 2. Tile adhesive
- 3. DallFlex sealing sleeve
- 4. Bonded waterproofing

#### Technical information

Build-in heights with DallFlex drain body:

65 mm or 90 mm


Build-in heights with DallFlex shower underlay:

from 75 mm

Drainage rates: 0.5 l/s - 0.85 l/s\* Suitable for floor finish: 11 - 38 mm

(including adhesive bed)
Dimensions: 300 × 50 mm

 $\ensuremath{^*}$  depending on the drain version and connection type







## CeraNiveau









## CeraNiveau raises the bar

Visual elegance combined with inventive technology; that is CeraNiveau. This highly compact drainage system offers a pioneering yet individual concept for water drainage.









Finish options

Satin stainless steel



Polished stainless steel



PVD-coated, anthracite, matt



PVD-coated, rose gold, matt



PVD-coated, brass, matt





- 1. Stainless steel cover plate
- 2. Tile adhesive
- 3. DallFlex sealing sleeve
- 4. Bonded waterproofing

## Technical information

Build-in heights with DallFlex drain body:

65 mm or 90 mm


Build-in heights with DallFlex shower underlay:

from 75 mm

Drainage rate: 0.58 l/s - 0.95 l/s \* Suitable for floor finish: 11 - 38 mm

(including adhesive bed)
Dimensions: 300 × 100 mm

\* depending on drain version and connection type



## No other drainage system is as easy to clean. Look at the unique advantages:



- 1 The trap insert can be removed completely for easy and thorough cleaning
- 2 Easy and direct access to the drain area
- 3 No concealed dirt-traps thanks to the flush-mount and exposed water path





The benefits of the DallFlex system, demonstrated here using CeraFloor Select



## The DallFlex system family

CeraFloor Select

LENGTH	800 mm	850 mm	900 mm	950 mm	1000 mm	1100 mm
STAINLESS STEEL MATT	538000	538017	538024	538031	538048	538055
STAINLESS STEEL POLISHED	538109	538116	538123	538130	538147	538154
ANTHRACITE MATT	538239	538246	538253	538260	538277	538284
RED GOLD MATT	538307	538314	538321	538338	538345	538352
BRASS MATT	538376	538383	538390	538406	538413	538420

## CeraWall Select



LENGTH	800 mm	900 mm	1000 mm	1100 mm
STAINLESS STEEL MATT	535245	535146	535153	535160
STAINLESS STEEL POLISHED	535252	535108	535115	535122
ANTHRACITE MATT	535283	535306	535313	535320
RED GOLD MATT	535344	535351	535368	535375
BRASS MATT	535399	535405	535412	535429

## CeraWall Individual



LENGTH	800 mm	900 mm	1000 mm	1100 mm
STAINLESS STEEL MATT	535269	535207	535214	535221
ANTHRACITE MATT	535603	535627	535634	535641
RED GOLD MATT	536891	536907	536914	536921
BRASS MATT	536945	536952	536969	536976

## Cover plates CeraWall Individual

Individual

Design

Natural Stone

SPECIFICATION	Individual	Design	Natural Stone
STAINLESS STEEL MATT	535023	535047	535030
ANTHRACITE MATT	537003	537010	-
RED GOLD MATT	537027	537034	-
BRASS MATT	537041	537058	-

## CeraFloor Pure



LENGTH	900 mm	1000 mm	1200 mm
STAINLESS STEEL	538208	538215	538222

## CeraWall Pure



LENGTH	900 mm	1000 mm	1200 mm
STAINLESS STEEL	538475	538482	538499

1200 mm	1300 mm	1400 mm	1500 mm
538062	538079	538086	538093
538161	538178	538185	538192
538291	-	-	-
538369	-	-	-
538437	-	-	-

1200 mm	1300 mm	1400 mm	1500 mm
535177	536457	536464	536471
535139	536419	536426	536433
535337	-	-	-
535382	-	-	-
535436	-	-	-

1200 mm	1300 mm	1400 mm	1500 mm
535238	536518	536525	536532
535658	-	-	-
536938	-	-	-
535665	_	_	-



+


DN	DN 40	DN 50
BUILT-IN HEIGHT	65 mm	90 mm
PART NO.	539014	539007
FLOW RATE	0.5 l/s	0.8 l/s

0

## Drain body DallFlex EPS assembled



DN	DN 40	DN 50
BUILT-IN HEIGHT	65 mm	90 mm
PART NO.	539311	539304
FLOW RATE	0.5 l/s	0.8 l/s







## The DallFlex system family

## Zentrix



DIMENSION	300 x 50 mm
STAINLESS STEEL MATT	511317
STAINLESS STEEL POLISHED	511324
ANTHRACITE MATT	511331
RED GOLD MATT	511348
BRASS MATT	511355

## CeraNiveau



DIMENSION	300 x 100 mm
STAINLESS STEEL MATT	511362
STAINLESS STEEL POLISHED	511379
ANTHRACITE MATT	511386
RED GOLD MATT	511058
BRASS MATT	511065

## CeraWall Select Duo



LENGTH	1300 mm	1400 mm	1500 mm	1600 mm	1700 mm	1800 mm
STAINLESS STEEL MATT	536181	536198	536204	536211	536228	536235
STAINLESS STEEL POLISHED	536105	536112	536129	536136	536143	536150

## CeraWall Individual Duo



LENGTH	1300 mm	1400 mm	1500 mm	1600 mm	1700 mm	1800 mm
STAINLESS STEEL MATT	536020	536037	536044	536051	536068	536075

Cover plates CeraWall Individual Duo

Individual



Design

Natural Stone

SPECIFICATION	Individual	Design	Natural Stone
STAINLESS STEEL MATT	535191	535092	535184



+

DN	DN 40	DN 50
BUILT-IN HEIGHT	65 mm	90 mm
PART NO.	539014	539007
FLOW RATE	0.5 l/s	0.8 l/s

or

## Drain body DallFlex EPS assembled



DN	DN 40	DN 50
BUILT-IN HEIGHT	65 mm	90 mm
PART NO.	539311	539304
FLOW RATE	0.5 l/s	0.8 l/s

1900 mm	2000 mm
536242	536259
536167	536174

1900 mm	2000 mm
536082	536099

## Drain body DallFlex Duo



DN	DN 40	DN 50
BUILT-IN HEIGHT	65 mm	90 mm
PART NO.	536501	536006
FLOW RATE	0.86 l/s	1.45 l/s







## Shower underlay DallFlex

	900 mm	1000 mm	1200 mm
SS STEEL MATT	538024	538048	538062
SS STEEL POLISHED	538123	538147	538161
CITE MATT	538253	538277	538291
D MATT	538321	538345	538369
ЛАТТ	538390	538413	538437
	900 mm	1000 mm	1200 mm
SS STEEL	538208	538215	538222
SS STEEL MATT	<b>900</b> mm 535146	1000 mm 535153	<b>1200</b> mm 535177
			535177
			535337
			535337
			535436
MAI I	333403	333412	333430
	900 mm	1000 mm	1200 mm
SS STEEL MATT	535207	535214	535238
CITE MATT	535627	535634	535658
D MATT	536907	536914	536938
ЛАТТ	536952	536969	535665
	900 mm	1000 mm	1200 mm
SS STEEL	538475	538482	538499
	900 mm	1000 mm	1200 mm
SS STEEL MATT	538024	538048	538062
SS STEEL POLISHED	538123	538147	538161
	538253	538277	538291
CITE MATT	030203	0002.7	
D MATT	538321	538345	538369
			538369 538437
	ESS STEEL MATT ESS STEEL POLISHED ACITE MATT D MATT MATT CITE MATT CITE MATT D MATT ACITE MATT D MATT	### SS STEEL MATT   538024   ### SS STEEL POLISHED   538123   ### ACITE MATT   538253   ### DO MATT   538390   ### SS STEEL   538208   ### SS STEEL MATT   535146   ### SS STEEL POLISHED   535108   ### ACITE MATT   535306   ### DO MATT   535351   ### MATT   535405   ### MATT   535207   ### ACITE MATT   535627   ### DO MATT   536952   ### MATT   536952   ### SS STEEL MATT   536952   ### SS STEEL MATT   538024   ### SS STEEL MATT   ### SS STEEL MATT   538024   ### STE	SS STEEL MATT 538024 538048 SS STEEL POLISHED 538123 538147 ACITE MATT 538253 538277 AD MATT 538390 538413    900 mm

538208

538215

538222

STAINLESS STEEL

## **DallFlex Floor**



## Standard, DN 50

DIMENSION	900 x 900 mm	1000 x 1000 mm	1200 x 1200 mm	900 x 1200 mm
BUILT-IN HEIGHT	105 mm	105 mm	105 mm	105 mm
PART NO.	540126	540140	540157	540164
FLOW RATE	0.8 l/s	0.8 l/s	0.8 l/s	0.8 l/s

## Plan, DN 40

DIMENSION	900 x 900 mm	1000 x 1000 mm	1200 x 1200 mm	900 x 1200 mm
BUILT-IN HEIGHT	80 mm	80 mm	80 mm	80 mm
PART NO.	540089	540096	540102	540119
FLOW RATE	0.5 l/s	0.5 l/s	0.5 l/s	0.5 l/s

## DallFlex Wall



## Standard, DN 50

DIMENSION	900 x 900 mm	1000 x 1000 mm	1200 x 1200 mm	900 x 1200 mm
BUILT-IN HEIGHT	105 mm	105 mm	105 mm	105 mm
PART NO.	540034	540058	540072	540065
FLOW RATE	0.8 l/s	0.8 l/s	0.8 l/s	0.8 l/s

## Plan, DN 40

DIMENSION	900 x 900 mm	1000 x 1000 mm	1200 x 1200 mm	900 x 1200 mm
BUILT-IN HEIGHT	75 mm	75 mm	75 mm	75 mm
PART NO.	540003	540010	540027	540041
FLOW RATE	0.5 l/s	0.5 l/s	0.5 l/s	0.5 l/s

Cover plates CeraWall Individual

Individual



Design



SPECIFICATION	Individual	Design	Natural Stone
STAINLESS STEEL MATT	535023	535047	535030
ANTHRACITE MATT	537003	537010	-
RED GOLD MATT	537027	537034	-
BRASS MATT	537041	537058	-





## Shower underlay DallFlex

## Zentrix



DIMENSION	300 x 50 mm
STAINLESS STEEL MATT	511317
STAINLESS STEEL POLISHED	511324
ANTHRACITE MATT	511331
RED GOLD MATT	511348
BRASS MATT	511355

## CeraNiveau



DIMENSION	300 x 100 mm
STAINLESS STEEL MATT	511362
STAINLESS STEEL POLISHED	511379
ANTHRACITE MATT	511386
RED GOLD MATT	511058
BRASS MATT	511065

## **DallFlex Compact**



## Standard, DN 50

DIMENSION	900 x 900 mm	1000 x 1000 mm	1200 x 1200 mm	900 x 1200 mm
BUILT-IN HEIGHT	100 mm	100 mm	100 mm	100 mm
PART NO.	540201	540218	540225	540232
FLOW RATE	0.8 l/s	0.8 l/s	0.8 l/s	0.8 l/s

## Plan, DN 40

DIMENSION	900 x 900 mm	1000 x 1000 mm	1200 x 1200 mm	900 x 1200 mm
BUILT-IN HEIGHT	75 mm	75 mm	75 mm	75 mm
PART NO.	540133	540171	540188	540195
FLOW RATE	0.5 l/s	0.5 l/s	0.5 l/s	0.5 l/s





## DALLMER drain body DallFlex

conforming to DIN EN 1253

for installation with shower channels CeraFloor, CeraWall, Zentrix and CeraNiveau. Outlet DN 50 horizontal, can be positioned on three sides without tools, with ball-joint, adjustable 0-15 degrees

## **SPECIFICATION**

- integrated anchors for extra grip in the screed
- flexible sealing collar for secure bonding of under-tile waterproofing
- accessories for sound insulated installation
- sound absorbing and height adjustable levelling legs
- removable trap insert with 50 mm water seal
- temporary blanking plate

## MATERIAL

polypropylene

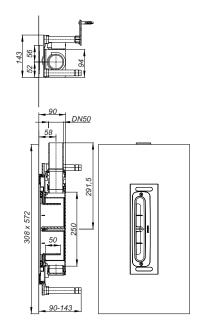
## FLOW RATE TESTED TO DIN EN 1253 (with 20 mm water over cover plate) Required Dallmer DN 50 0.8 l/s 0.8 l/s

ITEM	DN	PART NO.
drain body DallFlex	DN 50	539007

## Build-in height 90 mm



drain body DallFlex



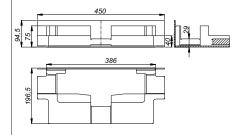
## DALLMER sound-insulating element DallFlex

for use with drain body DallFlex and shower channels CeraFloor Select or CeraWall. Tested to conform to DIN 4109/VDI 4100, certificate P-BA 146/2015 (CeraFloor Select) and P BA 148/2015 (CeraWall Select and Individual).

ITEM PART NO. sound-insulating element DallFlex 539090



sound-insulating element DallFlex





## DALLMER drain body DallFlex EPS assembled

conforming to DIN EN 1253

for installation with shower channels CeraFloor, CeraWall, Zentrix and CeraNiveau. Outlet DN 50 horizontal, can be positioned on three sides without tools, with ball-joint, adjustable 0-15 degrees

## **SPECIFICATION**

- EPS factory assembled housing for easy adjustment and fixing with tile adhesive
- flexible sealing collar for secure bonding of under-tile waterproofing
- accessories for sound insulated installation
- sound absorbing and height adjustable levelling legs
- removable trap insert with 50 mm water seal
- temporary blanking plate

## MATERIAL

drain body polypropylene; housing expanded polystyrene rigid foam (EPS)

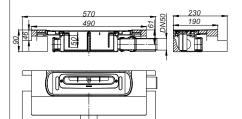
# | FLOW RATE TESTED TO DIN EN 1253 | (with 20 mm water over cover plate) | | Required | Dallmer | | DN 50 | 0.8 l/s | 0.8 l/s |

ITEM	DN	PART NO.
drain body DallFlex EPS assembled	DN 50	539304

## Build-in height 90 mm



drain body DallFlex EPS assembled





## DALLMER drain body DallFlex Plan

for installation with shower channels CeraFloor, CeraWall, Zentrix and CeraNiveau. Outlet DN 40 horizontal, can be positioned on three sides without tools, with ball-joint, adjustable 0-15 degrees

## **SPECIFICATION**

- integrated anchors for extra grip in the screed
- flexible sealing collar for secure bonding of under-tile waterproofing
- accessories for sound insulated installation
- sound absorbing and height adjustable levelling legs
- removable trap insert with 30 mm water seal
- temporary blanking plate

## MATERIAL

drain body polypropylene outlet polyethylene

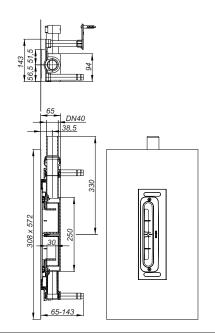
## FLOW RATE TESTED TO DIN EN 1253 TAB. 3, (with 20 mm water over cover plate) conforming to DIN EN 274 Required Dallmer DN 40 0.4 l/s 0.5 l/s

ITEM	DN	PART NO.
drain body DallFlex Plan	DN 40	539014

## Build-in height 65 mm



drain body DallFlex Plan



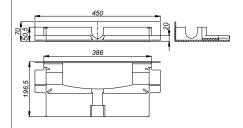
## DALLMER sound-insulating element DallFlex Plan

for use with drain body DallFlex Plan and shower channels CeraFloor Select or CeraWall. Tested to conform to DIN 4109/VDI 4100, certificate P-BA 142/2015 (CeraFloor Select and CeraWall Individual) and P BA 144/2015 (CeraWall Select).

ITEM PART NO. sound-insulating element DallFlex Plan 539106



sound-insulating element DallFlex Plan





## DALLMER drain body DallFlex Plan EPS assembled

for installation with shower channels CeraFloor, CeraWall, Zentrix and CeraNiveau. Outlet DN 40 horizontal, can be positioned on three sides without tools, with ball-joint, adjustable 0-15 degrees

## **SPECIFICATION**

- EPS factory assembled housing for easy adjustment and fixing with tile adhesive
- flexible sealing collar for secure bonding of under-tile waterproofing
- accessories for sound insulated installation
- sound absorbing and height adjustable levelling legs
- removable trap insert with 30 mm water seal
- temporary blanking plate

## MATERIAL

drain body polypropylene; housing expanded polystyrene rigid foam (EPS) outlet polyethylene

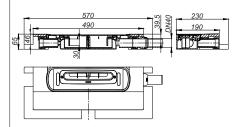
## FLOW RATE TESTED TO DIN EN 1253 TAB. 3, (with 20 mm water over cover plate) conforming to DIN EN 274 Required Dallmer DN 40 0.4 l/s 0.5 l/s

ITEM	DN	PART NO.
drain body DallFlex Plan EPS assembled	DN 40	539311

## Build-in height 65 mm



drain body DallFlex Plan EPS assembled





## DALLMER drain body DallFlex vertical

conforming to DIN EN 1253

for installation with shower channels CeraFloor, CeraWall, Zentrix and CeraNiveau. outlet DN 50 vertical

## **SPECIFICATION**

- integrated anchors for extra grip in the screed
- flexible sealing collar for secure bonding of under-tile waterproofing
- accessories for sound insulated installation
- sound absorbing and height adjustable levelling legs
- removable trap insert with 50 mm water seal
- temporary blanking plate

## MATERIAL

polypropylene

# FLOW RATE TESTED TO DIN EN 1253 (with 20 mm water over cover plate) Required Dallmer DN 50 0.8 l/s 1.0 l/s

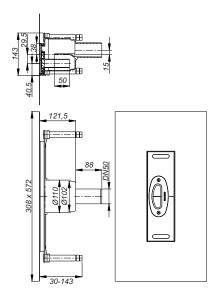
ITEM	DN	PART NO.
drain body DallFlex vertical	DN 50	539076

Fire protection system on request.

## Build-in height 30 mm



drain body DallFlex vertical



## Shower channel CeraFloor Select

## DALLMER shower channel CeraFloor Select, satin stainless steel

for installation with drain body DallFlex, DallFlex Plan, DallFlex vertical and shower underlay DallFlex Floor, DallFlex Floor Plan, DallFlex Wall, DallFlex Wall Plan.

Drainage Strip with engineered precision fall, flush-mounted in the shower area. Suitable for floor finish of 10 - 32 mm and wall finish of 12 - 24 mm (including adhesive).

## **SPECIFICATION**

- cover plate
- accessories for installation and positioning
- temporary blanking plate


## MATERIAL

1.4301 stainless steel, 6 mm solid, satin finished, load class K 3 (300 kg)

ITEM	LENGTH	PART NO.
shower channel CeraFloor Select, satin stainless steel	800 mm	538000
shower channel CeraFloor Select, satin stainless steel	850 mm	538017
shower channel CeraFloor Select, satin stainless steel	900 mm	538024
shower channel CeraFloor Select, satin stainless steel	950 mm	538031
shower channel CeraFloor Select, satin stainless steel	1000 mm	538048
shower channel CeraFloor Select, satin stainless steel	1100 mm	538055
shower channel CeraFloor Select, satin stainless steel	1200 mm	538062
shower channel CeraFloor Select, satin stainless steel	1300 mm	538079
shower channel CeraFloor Select, satin stainless steel	1400 mm	538086
shower channel CeraFloor Select, satin stainless steel	1500 mm	538093

# GOOD AWARD 2016

shower channel CeraFloor Select satin stainless steel



## DALLMER shower channel CeraFloor Select polished stainless steel

for installation with drain body DallFlex, DallFlex Plan, DallFlex vertical and shower underlay DallFlex Floor, DallFlex Floor Plan, DallFlex Wall, DallFlex Wall Plan.

Drainage Strip with engineered precision fall, flush-mounted in the shower area. Suitable for floor finish of 10 - 32 mm and wall finish of 12 - 24 mm (including adhesive).

## **SPECIFICATION**

- cover plate
- accessories for installation and positioning
- temporary blanking plate

## MATERIAL

1.4301 stainless steel, 6 mm solid, mirror polished, load class K 3 (300 kg)

ITEM	LENGTH	PART NO.
shower channel CeraFloor Select polished stainless steel	800 mm	538109
shower channel CeraFloor Select polished stainless steel	850 mm	538116
shower channel CeraFloor Select polished stainless steel	900 mm	538123
shower channel CeraFloor Select polished stainless steel	950 mm	538130
shower channel CeraFloor Select polished stainless steel	1000 mm	538147
shower channel CeraFloor Select polished stainless steel	1100 mm	538154
shower channel CeraFloor Select polished stainless steel	1200 mm	538161
shower channel CeraFloor Select polished stainless steel	1300 mm	538178
shower channel CeraFloor Select polished stainless steel	1400 mm	538185
shower channel CeraFloor Select polished stainless steel	1500 mm	538192


## Ordering CeraFloor Select:

Please order drain body DallFlex or shower underlay DallFlex Floor/Wall + shower channel CeraFloor Select as two components.





shower channel CeraFloor Select polished stainless steel



## Shower channel CeraFloor Select

## DALLMER shower channel Select anthracite matt

for installation with drain body DallFlex, DallFlex Plan, DallFlex vertical and shower underlay DallFlex Floor, DallFlex Floor Plan, DallFlex Wall, DallFlex Wall Plan.

Drainage Strip with engineered precision fall, flush-mounted in the shower area. Suitable for floor finish of 10-32 mm and wall finish of 12-24 mm (including adhesive).

## **SPECIFICATION**

- cover plate
- accessories for installation and positioning
- temporary blanking plate

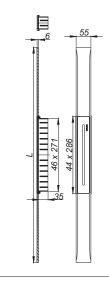
## MATERIAL

1.4301 stainless steel, 6 mm solid, load class K 3 (300 kg), PVD coating in anthracite matt

ITEM	LENGTH	PART NO.
shower channel CeraFloor Select anthracit matt	800 mm	538239
shower channel CeraFloor Select anthracit matt	850 mm	538246
shower channel CeraFloor Select anthracit matt	900 mm	538253
shower channel CeraFloor Select anthracit matt	950 mm	538260
shower channel CeraFloor Select anthracit matt	1000 mm	538277
shower channel CeraFloor Select anthracit matt	1100 mm	538284
shower channel CeraFloor Select anthracit matt	1200 mm	538291



shower channel CeraFloor Select anthracite matt



## DALLMER shower channel CeraFloor Select red gold matt

for installation with drain body DallFlex, DallFlex Plan, DallFlex vertical and shower underlay DallFlex Floor, DallFlex Floor Plan, DallFlex Wall, DallFlex Wall Plan.

Drainage Strip with engineered precision fall, flush-mounted in the shower area. Suitable for floor finish of 10 - 32 mm and wall finish of 12 - 24 mm (including adhesive).

## SPECIFICATION

- cover plate
- accessories for installation and positioning
- temporary blanking plate

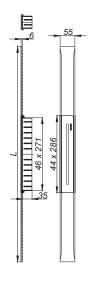
## MATERIAL

1.4301 stainless steel, 6 mm solid, load class K 3 (300 kg), PVD coating in red gold matt

ITEM	LENGTH	PART NO.
shower channel CeraFloor Select red gold matt	800 mm	538307
shower channel CeraFloor Select red gold matt	850 mm	538314
shower channel CeraFloor Select red gold matt	900 mm	538321
shower channel CeraFloor Select red gold matt	950 mm	538338
shower channel CeraFloor Select red gold matt	1000 mm	538345
shower channel CeraFloor Select red gold matt	1100 mm	538352
shower channel CeraFloor Select red gold matt	1200 mm	538369



shower channel CeraFloor Select red gold matt



## Ordering CeraFloor Select:

Please order drain body DallFlex or shower underlay DallFlex Floor/Wall + shower channel CeraFloor Select as two components.

## Shower channel CeraFloor Select

## DALLMER shower channel CeraFloor Select brass matt

for installation with drain body DallFlex, DallFlex Plan, DallFlex vertical and shower underlay DallFlex Floor, DallFlex Floor Plan, DallFlex Wall, DallFlex Wall Plan.

Drainage Strip with engineered precision fall, flush-mounted in the shower area. Suitable for floor finish of 10-32 mm and wall finish of 12-24 mm (including adhesive).

## **SPECIFICATION**

- cover plate
- accessories for installation and positioning
- temporary blanking plate

## MATERIAL

1.4301 stainless steel, 6 mm solid, load class K 3 (300 kg), PVD coating in brass matt

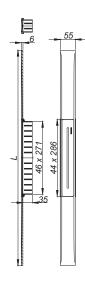
ITEM	LENGTH	PART NO.
shower channel CeraFloor Select brass matt	800 mm	538376
shower channel CeraFloor Select brass matt	850 mm	538383
shower channel CeraFloor Select brass matt	900 mm	538390
shower channel CeraFloor Select brass matt	950 mm	538406
shower channel CeraFloor Select brass matt	1000 mm	538413
shower channel CeraFloor Select brass matt	1100 mm	538420
shower channel CeraFloor Select brass matt	1200 mm	538437

## Ordering CeraFloor Select:

Please order drain body DallFlex or shower underlay DallFlex Floor/Wall + shower channel CeraFloor Select as two components.



shower channel CeraFloor Select brass matt



## Shower channel CeraFloor Pure

## DALLMER shower channel CeraFloor Pure

for installation with drain body DallFlex, DallFlex Plan, DallFlex vertical and shower underlay DallFlex Floor, DallFlex Floor Plan, DallFlex Wall, DallFlex Wall Plan.

Drainage Strip with integrated transverse fall, flush-mounted in the shower area. Suitable for floor finish of 12 - 32 mm and wall finish of 12 - 24 mm (including adhesive).

## **SPECIFICATION**

- cover plate
- accessories for installation and positioning
- temporary blanking plate

## MATERIAL

1.4301 stainless steel, 1.5 mm, load class K 3 (300 kg)

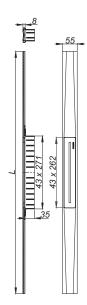
ITEM	LENGTH	PART NO.
shower channel CeraFloor Pure	900 mm	538208
shower channel CeraFloor Pure	1000 mm	538215
shower channel CeraFloor Pure	1200 mm	538222

## Ordering CeraFloor Pure:

Please order drain body DallFlex or shower underlay DallFlex Floor/Wall + shower channel CeraFloor Pure as two components.



shower channel CeraFloor Pure



## Shower channel CeraWall Select

## DALLMER shower channel CeraWall Select satin stainless steel

for installation with drain body DallFlex, DallFlex Plan, DallFlex vertical and shower underlay DallFlex Wall, DallFlex Wall Plan. Drainage-strip with engineered precision fall, visibly installed at the junction of wall and floor. With drain body DallFlex, DallFlex Plan, DallFlex vertical and shower underlay DallFlex Wall, DallFlex Wall Plan suitable for floor finish of 10-24 mm and wall finish of 12-24 mm (including adhesive).

## **SPECIFICATION**

- cover plate
- self-adhesive security tape S 3 with cut-resistant stainless steel mesh and sound insulation
- accessories for installation and positioning
- construction and sealing adhesive
- temporary blanking plate with integral spirit level

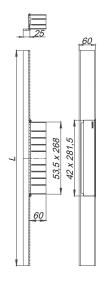
## MATERIAL

1.4301 stainless steel, 5 mm solid, satin finished, load class K 3 (300 kg)

ITEM	LENGTH	PART NO.
shower channel CeraWall Select satin stainless steel	800 mm	535245
shower channel CeraWall Select satin stainless steel	900 mm	535146
shower channel CeraWall Select satin stainless steel	1000 mm	535153
shower channel CeraWall Select satin stainless steel	1100 mm	535160
shower channel CeraWall Select satin stainless steel	1200 mm	535177
shower channel CeraWall Select satin stainless steel	1300 mm	536457
shower channel CeraWall Select satin stainless steel	1400 mm	536464
shower channel CeraWall Select satin stainless steel	1500 mm	536471

# product design award reddot design award winner 2015

shower channel CeraWall Select satin stainless steel



## DALLMER shower channel CeraWall Select polished stainless steel

for installation with drain body DallFlex, DallFlex Plan, DallFlex vertical and shower underlay DallFlex Wall, DallFlex Wall Plan. Drainage-strip with engineered precision fall, visibly installed at the junction of wall and floor. With drain body DallFlex, DallFlex Plan, DallFlex vertical and shower underlay DallFlex Wall, DallFlex Wall Plan suitable for floor finish of 10-24 mm and wall finish of 12-24 mm (including adhesive).

## **SPECIFICATION**

- cover plate
- self-adhesive security tape S 3 with cut-resistant stainless steel mesh and sound insulation
- accessories for installation and positioning
- construction and sealing adhesive
- temporary blanking plate with integral spirit level

## MATERIAL

1.4301 stainless steel, 5 mm solid, mirror polished, load class K 3 (300 kg)

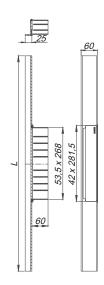
ITEM	LENGTH	PART NO.
shower channel CeraWall Select polished stainless steel	800 mm	535252
shower channel CeraWall Select polished stainless steel	900 mm	535108
shower channel CeraWall Select polished stainless steel	1000 mm	535115
shower channel CeraWall Select polished stainless steel	1100 mm	535122
shower channel CeraWall Select polished stainless steel	1200 mm	535139
shower channel CeraWall Select polished stainless steel	1300 mm	536419
shower channel CeraWall Select polished stainless steel	1400 mm	536426
shower channel CeraWall Select polished stainless steel	1500 mm	536433

## Ordering CeraWall Select:

Please order drain body DallFlex or shower underlay DallFlex Wall + shower channel CeraWall Select as two components.



shower channel CeraWall Select polished stainless steel



## Shower channel CeraWall Select

## DALLMER shower channel CeraWall Select anthracite matt

for installation with drain body DallFlex, DallFlex Plan, DallFlex vertical and shower underlay DallFlex Wall, DallFlex Wall Plan. Drainage-strip with engineered precision fall, visibly installed at the junction of wall and floor. With drain body DallFlex, DallFlex Plan, DallFlex vertical and shower underlay DallFlex Wall, DallFlex Wall Plan suitable for floor finish of 10-24 mm and wall finish of 12-24 mm (including adhesive).

## **SPECIFICATION**

- cover plate
- self-adhesive security tape S 3 with cut-resistant stainless steel mesh and sound insulation
- accessories for installation and positioning
- construction and sealing adhesive
- temporary blanking plate with integral spirit level

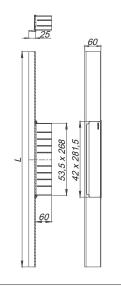
## MATERIAL

1.4301 stainless steel, 5 mm solid, load class K 3 (300 kg), PVD coating in anthracite matt

ITEM	LENGTH	PART NO.
shower channel CeraWall Select anthracite matt	800 mm	535283
shower channel CeraWall Select anthracite matt	900 mm	535306
shower channel CeraWall Select anthracite matt	1000 mm	535313
shower channel CeraWall Select anthracite matt	1100 mm	535320
shower channel CeraWall Select anthracite matt	1200 mm	535337



shower channel CeraWall Select anthracite matt



## DALLMER shower channel CeraWall Select red gold matt

for installation with drain body DallFlex, DallFlex Plan, DallFlex vertical and shower underlay DallFlex Wall, DallFlex Wall Plan. Drainage-strip with engineered precision fall, visibly installed at the junction of wall and floor. With drain body DallFlex, DallFlex Plan, DallFlex vertical and shower underlay DallFlex Wall, DallFlex Wall Plan suitable for floor finish of 10-24 mm and wall finish of 12-24 mm (including adhesive).

## SPECIFICATION

- cover plate
- self-adhesive security tape S 3 with cut-resistant stainless steel mesh and sound insulation
- accessories for installation and positioning
- construction and sealing adhesive
- temporary blanking plate with integral spirit level

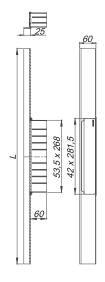
## MATERIAL

1.4301 stainless steel, 5 mm solid, load class K 3 (300 kg), PVD coating in red gold matt

ITEM	LENGTH	PART NO.
shower channel CeraWall Select red gold matt	800 mm	535344
shower channel CeraWall Select red gold matt	900 mm	535351
shower channel CeraWall Select red gold matt	1000 mm	535368
shower channel CeraWall Select red gold matt	1100 mm	535375
shower channel CeraWall Select red gold matt	1200 mm	535382



shower channel CeraWall Select red gold matt



## Ordering CeraWall Select:

Please order drain body DallFlex or shower underlay DallFlex Wall + shower channel CeraWall Select as two components.

## Shower channel CeraWall Select

## DALLMER shower channel CeraWall Select brass matt

for installation with drain body DallFlex, DallFlex Plan, DallFlex vertical and shower underlay DallFlex Wall, DallFlex Wall Plan. Drainage-strip with engineered precision fall, visibly installed at the junction of wall and floor. With drain body DallFlex, DallFlex Plan, DallFlex vertical and shower underlay DallFlex Wall, DallFlex Wall Plan suitable for floor finish of 10-24 mm and wall finish of 12-24 mm (including adhesive).

## **SPECIFICATION**

- cover plate
- self-adhesive security tape S 3 with cut-resistant stainless steel mesh and sound insulation
- accessories for installation and positioning
- construction and sealing adhesive
- temporary blanking plate with integral spirit level

## MATERIAL

1.4301 stainless steel, 5 mm solid, load class K 3 (300 kg), PVD coating in brass matt

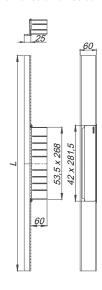
ITEM	LENGTH	PART NO.
shower channel CeraWall Select brass matt	800 mm	535399
shower channel CeraWall Select brass matt	900 mm	535405
shower channel CeraWall Select brass matt	1000 mm	535412
shower channel CeraWall Select brass matt	1100 mm	535429
shower channel CeraWall Select brass matt	1200 mm	535436

## Ordering CeraWall Select:

Please order drain body DallFlex or shower underlay DallFlex Wall + shower channel CeraWall Select as two components.



shower channel CeraWall Select brass matt



## Shower channel CeraWall Select N (natural stone)

## DALLMER shower channel CeraWall Select N satin stainless steel

for installation with drain body DallFlex, DallFlex Plan, DallFlex vertical and shower underlay DallFlex Wall, DallFlex Wall Plan.

Drainage-strip with engineered precision fall, visibly installed at the junction of wall and floor. Suitable for natural stone floor and wall finish 24 to 32 mm (including adhesive).

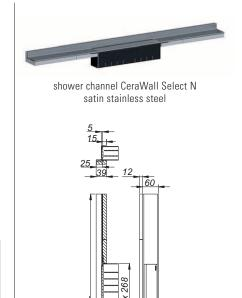
## **SPECIFICATION**

- cover plate
- self-adhesive security tape S 3 with cut-resistant stainless steel mesh and sound insulation
- accessories for installation and positioning
- temporary blanking plate with integral spirit level

## MATERIAL

1.4301 stainless steel, 6 mm solid, satin finished, load class K 3 (300 kg)

ITEM	LENGTH	PART NO.
shower channel CeraWall Select N satin stainless steel	800 mm	536730
shower channel CeraWall Select N satin stainless steel	900 mm	536747
shower channel CeraWall Select N satin stainless steel	1000 mm	536754
shower channel CeraWall Select N satin stainless steel	1100 mm	536761
shower channel CeraWall Select N satin stainless steel	1200 mm	536778
shower channel CeraWall Select N satin stainless steel	1300 mm	536785
shower channel CeraWall Select N satin stainless steel	1400 mm	536792
shower channel CeraWall Select N satin stainless steel	1500 mm	536808



## DALLMER shower channel CeraWall Select N polished stainless steel

for installation with drain body DallFlex, DallFlex Plan, DallFlex vertical and shower underlay DallFlex Wall, DallFlex Wall Plan.

Drainage-strip with engineered precision fall, visibly installed at the junction of wall and floor. Suitable for natural stone floor and wall finish 24 to 32 mm (including adhesive).

## **SPECIFICATION**

- cover plate
- self-adhesive security tape S 3 with cut-resistant stainless steel mesh and sound insulation
- accessories for installation and positioning
- temporary blanking plate with integral spirit level

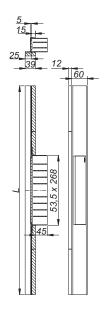
## MATERIAL

1.4301 stainless steel, 5 mm solid, mirror polished, load class K 3 (300 kg)

ITEM	LENGTH	PART NO.
shower channel CeraWall Select N polished stainless steel	800 mm	536570
shower channel CeraWall Select N polished stainless steel	900 mm	536587
shower channel CeraWall Select N polished stainless steel	1000 mm	536594
shower channel CeraWall Select N polished stainless steel	1100 mm	536600
shower channel CeraWall Select N polished stainless steel	1200 mm	536617
shower channel CeraWall Select N polished stainless steel	1300 mm	536624
shower channel CeraWall Select N polished stainless steel	1400 mm	536631
shower channel CeraWall Select N polished stainless steel	1500 mm	536648



shower channel CeraWall Select N polished stainless steel



## Ordering CeraWall Select:

Please order drain body DallFlex or shower underlay DallFlex Wall + shower channel CeraWall Select N as two components.

## Shower channel CeraWall Pure

## DALLMER shower channel CeraWall Pure

for installation with drain body DallFlex, DallFlex Plan, DallFlex vertical and shower underlay DallFlex Wall, DallFlex Wall Plan.

Drainage-strip with integrated fall, visibly installed at the junction of wall and floor. Suitable for floor finish of 12-32 mm and wall finish of 12-24 mm (including adhesive).

## **SPECIFICATION**

- cover plate
- self-adhesive sound insulating tape
- accessories for installation and positioning
- temporary blanking plate with integral spirit level

## MATERIAL

1.4301 stainless steel, 1.5 mm, load class K 3 (300 kg)

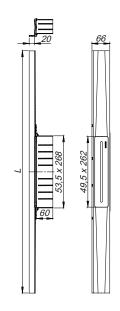
ITEM	LENGTH	PART NO.
shower channel CeraWall Pure	900 mm	538475
shower channel CeraWall Pure	1000 mm	538482
shower channel CeraWall Pure	1200 mm	538499

## Ordering CeraWall Pure:

Please order drain body DallFlex or shower underlay DallFlex Wall + shower channel CeraWall Pure as two components.



shower channel CeraWall Pure



## Shower channel CeraWall Individual

## DALLMER shower channel CeraWall Individual

for installation with drain body DallFlex, DallFlex Plan, DallFlex vertical and shower underlay DallFlex Wall, DallFlex Wall Plan.

Concealed channel with integrated fall, for installation at the junction of wall and floor. Suitable for wall and floor finish 12 to 24 mm (including adhesive).

## **SPECIFICATION**

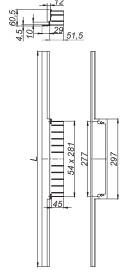
- self-adhesive security tape S 3 with cut-resistant stainless steel mesh and sound insulation
- accessories for installation and positioning
- scriber template
- construction and sealing adhesive
- temporary blanking plate

## MATERIAL

1.4301 stainless steel

ITEM	LENGTH	PART NO.
shower channel CeraWall Individual	800 mm	535269
shower channel CeraWall Individual	900 mm	535207
shower channel CeraWall Individual	1000 mm	535214
shower channel CeraWall Individual	1100 mm	535221
shower channel CeraWall Individual	1200 mm	535238
shower channel CeraWall Individual	1300 mm	536518
shower channel CeraWall Individual	1400 mm	536525
shower channel CeraWall Individual	1500 mm	536532

# reddot design award winner 2015 shower channel CeraWall Individual



## DALLMER shower channel CeraWall Individual anthracite matt

for installation with drain body DallFlex, DallFlex Plan, DallFlex vertical and shower underlay DallFlex Wall, DallFlex Wall Plan.

Concealed channel with integrated fall, for installation at the junction of wall and floor. Suitable for wall and floor finish 12 to 24 mm (including adhesive).

## SPECIFICATION

- self-adhesive security tape S 3 with cut-resistant stainless steel mesh and sound insulation
- accessories for installation and positioning
- scriber template
- construction and sealing adhesive
- temporary blanking plate

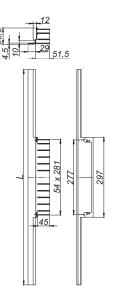
## MATERIAL

1.4301 stainless steel, PVD coating in anthracite matt

ITEM	LENGTH	PART NO.
shower channel CeraWall Individual anthracite matt	800 mm	535603
shower channel CeraWall Individual anthracite matt	900 mm	535627
shower channel CeraWall Individual anthracite matt	1000 mm	535634
shower channel CeraWall Individual anthracite matt	1100 mm	535641
shower channel CeraWall Individual anthracite matt	1200 mm	535658



shower channel CeraWall Individual anthracite matt



## Ordering CeraWall Individual:

Please order drain body DallFlex or shower underlay DallFlex Wall + shower channel CeraWall Individual + cover plate as three components.

## Shower channel CeraWall Individual

## DALLMER shower channel CeraWall Individual red gold matt

for installation with drain body DallFlex, DallFlex Plan, DallFlex vertical and shower underlay DallFlex Wall, DallFlex Wall Plan.

Concealed channel with integrated fall, for installation at the junction of wall and floor. Suitable for wall and floor finish 12 to 24 mm (including adhesive).

## **SPECIFICATION**

- self-adhesive security tape S 3 with cut-resistant stainless steel mesh and sound insulation
- accessories for installation and positioning
- scriber template
- construction and sealing adhesive
- temporary blanking plate

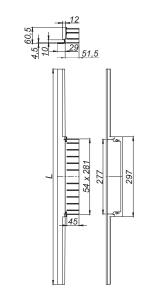
## MATERIAL

1.4301 stainless steel, PVD coating in red gold matt

ITEM	LENGTH	PART NO.
shower channel CeraWall Individual red gold matt	800 mm	536891
shower channel CeraWall Individual red gold matt	900 mm	536907
shower channel CeraWall Individual red gold matt	1000 mm	536914
shower channel CeraWall Individual red gold matt	1100 mm	536921
shower channel CeraWall Individual red gold matt	1200 mm	536938



shower channel CeraWall Individual red gold matt



## DALLMER shower channel CeraWall Individual brass matt

for installation with drain body DallFlex, DallFlex Plan, DallFlex vertical and shower underlay DallFlex Wall, DallFlex Wall Plan.

Concealed channel with integrated fall, for installation at the junction of wall and floor. Suitable for wall and floor finish 12 to 24 mm (including adhesive).

## SPECIFICATION

- self-adhesive security tape S 3 with cut-resistant stainless steel mesh and sound insulation
- accessories for installation and positioning
- scriber template
- construction and sealing adhesive
- temporary blanking plate

## MATERIAL

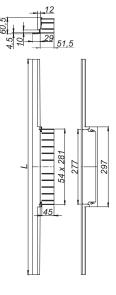
1.4301 stainless steel, PVD coating in brass matt

ITEM	LENGTH	PART NO.
shower channel CeraWall Individual brass matt	800 mm	536945
shower channel CeraWall Individual brass matt	900 mm	536952
shower channel CeraWall Individual brass matt	1000 mm	536969
shower channel CeraWall Individual brass matt	1100 mm	536976
shower channel CeraWall Individual brass matt	1200 mm	535665





shower channel CeraWall Individual brass matt



Ordering CeraWall Individual:

Please order drain body DallFlex or shower underlay DallFlex Wall + shower channel CeraWall Individual + cover plate as three components.

## Shower channel CeraWall Individual

## DALLMER cover plate CeraWall Individual

cover plate for shower channel CeraWall Individual.

## MATERIAL

1.4301 stainless steel or

1.4301 stainless steel, PVD coating in anthracite matt, red gold matt or brass matt

## cover plate CeraWall Individual

for flooring with unfinished cut edges (e.g. glazed tiles).

## ► cover plate CeraWall Individual natural stone

for flooring with polished cut edges or self-colour floor finish (e.g. natural stone, porcelain stoneware tiles).

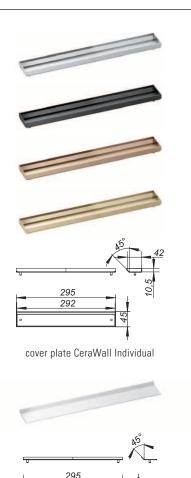
## ► cover plate CeraWall Individual Design

all-purpose design in stainless steel design, not to be tiled.


ITEM	PART NO.
cover plate CeraWall Individual satin stainless steel	535023
cover plate CeraWall Individual anthracite matt	537003
cover plate CeraWall Individual red gold matt	537027
cover plate CeraWall Individual brass matt	537041
cover plate CeraWall Individual natural stone	535030
cover plate CeraWall Individual Design satin stainless steel	535047
cover plate CeraWall Individual Design anthracite matt	537010
cover plate CeraWall Individual Design red gold matt	537034
cover plate CeraWall Individual Design brass matt	537058

## Ordering CeraWall Individual:

Please order drain body DallFlex or shower underlay DallFlex Wall + shower channel CeraWall Individual + cover plate as three components.



cover plate CeraWall Individual natural stone



cover plate CeraWall Individual Design

## Shower channel CeraWall Individual N (natural stone)

## DALLMER shower channel CeraWall Individual N

for installation with drain body DallFlex, DallFlex Plan, DallFlex vertical and shower underlay DallFlex Wall, DallFlex Wall Plan.

Concealed channel with integrated fall, for installation at the junction of wall and floor. Suitable for natural stone floor and wall finish 24 to 32 mm (including adhesive).

## **SPECIFICATION**

- self-adhesive security tape S 3 with cut-resistant stainless steel mesh and sound insulation
- accessories for installation and positioning
- scriber template
- temporary blanking plate

## MATERIAL

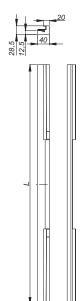
1.4301 stainless steel

ITEM	LENGTH	PART NO.
shower channel CeraWall Individual N	800 mm	536266
shower channel CeraWall Individual N	900 mm	536273
shower channel CeraWall Individual N	1000 mm	536280
shower channel CeraWall Individual N	1100 mm	536297
shower channel CeraWall Individual N	1200 mm	536303
shower channel CeraWall Individual N	1300 mm	536495
shower channel CeraWall Individual N	1400 mm	536556
shower channel CeraWall Individual N	1500 mm	536563



Please order drain body DallFlex or shower underlay DallFlex Wall + shower channel CeraWall Individual N + cover plate as three components.





## Shower channel Zentrix

## DALLMER shower channel Zentrix

for installation with drain body DallFlex, DallFlex Plan, DallFlex vertical and shower underlay DallFlex Compact, DallFlex Compact Plan.

height adjustable 11 to 38 mm with +/- 16 mm adjustment lengthways, spigot ABS, frame 1.4301 stainless steel,  $300 \times 50$  mm

- shower channel Zentrix satin stainless steel grate 1.4301 stainless steel satin finished, load class K 3 (300 kg)
- ► shower channel Zentrix polished stainless steel grate 1.4301 stainless steel mirror polished, load class K 3 (300 kg)
- shower channel Zentrix anthracite matt grate 1.4301 stainless steel, PVD coating in anthracite matt, load class K 3 (300 kg)
- shower channel Zentrix red gold matt grate 1.4301 stainless steel, PVD coating in red gold matt, load class K 3 (300 kg)
- shower channel Zentrix brass matt grate 1.4301 stainless steel, PVD coating in brass matt, load class K 3 (300 kg)

ITEM	DIMENSION	PART NO.
shower channel Zentrix satin stainless steel	300 x 50 mm	511317
shower channel Zentrix polished stainless steel	300 x 50 mm	511324
shower channel Zentrix anthracite matt	300 x 50 mm	511331
shower channel Zentrix red gold matt	300 x 50 mm	511348
shower channel Zentrix brass matt	300 x 50 mm	511355

Ordering shower channel Zentrix:

Please order drain body DallFlex or shower underlay DallFlex Compact + shower channel Zentrix.











Zentrix satin stainless steel



Zentrix polished stainless steel



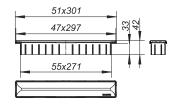
Zentrix satin anthracite matt



Zentrix satin red gold matt



Zentrix satin brass matt



## Shower channel CeraNiveau

## DALLMER shower channel CeraNiveau

for installation with drain body DallFlex, DallFlex Plan, DallFlex vertical and shower underlay DallFlex Compact, DallFlex Compact Plan.

height adjustable 11 to 38 mm with  $\pm$ 16 mm adjustment lengthways and  $\pm$ 16 mm in lateral direction, spigot ABS, frame 1.4301 stainless steel, 300 x 100 mm

- shower channel CeraNiveau satin stainless steel grate 1.4301 stainless steel satin finished, load class K 3 (300 kg)
- shower channel CeraNiveau polished stainless steel grate 1.4301 stainless steel mirror polished, load class K 3 (300 kg)
- ► shower channel CeraNiveau anthracite matt grate 1.4301 stainless steel, PVD coating in anthracite matt, load class K 3 (300 kg)
- shower channel CeraNiveau red gold matt grate 1.4301 stainless steel, PVD coating in red gold matt, load class K 3 (300 kg)
- ► shower channel CeraNiveau brass matt grate 1.4301 stainless steel, PVD coating in brass matt, load class K 3 (300 kg)

ITEM	DIMENSION	PART NO.
shower channel CeraNiveau satin stainless steel	300 x 100 mm	511362
shower channel CeraNiveau polished stainless steel	300 x 100 mm	511379
shower channel CeraNiveau anthracite matt	300 x 100 mm	511386
shower channel CeraNiveau red gold matt	300 x 100 mm	511058
shower channel CeraNiveau brass matt	300 x 100 mm	511065

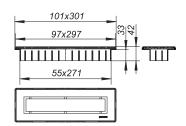
Ordering shower channel CeraNiveau:

Please order drain body DallFlex or shower underlay DallFlex Compact + shower channel CeraNiveau.





Cera Niveau brass matt



## DALLMER drain body DallFlex Duo

conforming to DIN EN 1253 for installation with shower channels CeraWall Duo. Two outlets DN 50 horizontal, can be positioned on three sides without tools, with ball-joint, adjustable 0-15 degrees

## **SPECIFICATION**

- integrated anchors for extra grip in the screed
- flexible sealing collar for secure bonding of under-tile waterproofing
- accessories for sound insulated installation
- sound absorbing and height adjustable levelling legs
- removable trap insert with 50 mm water seal
- temporary blanking plate

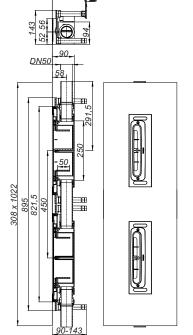
## MATERIAL

polypropylene

### 

ITEM	DN	PART NO.
drain body DallFlex Duo	DN 50	536006


# Build-in height 90 mm drain body DallFlex Duo



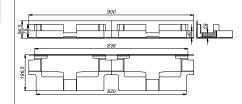
## DALLMER sound-insulating element DallFlex Duo

for use with drain body DallFlex Duo and shower channels CeraWall Duo. Tested to conform to DIN 4109/VDI 4100, certificate P-BA 148/2015.

ITEMPART NO.sound-insulating element DallFlex Duo539113



sound-insulating element DallFlex Duo



## DALLMER drain body DallFlex Duo Plan

for installation with shower channels CeraWall Duo. Two outlets DN 40 horizontal, can be positioned on three sides without tools, with ball-joint, adjustable 0-15 degrees

## **SPECIFICATION**

- integrated anchors for extra grip in the screed
- flexible sealing collar for secure bonding of under-tile waterproofing
- accessories for sound insulated installation
- sound absorbing and height adjustable levelling legs
- removable trap insert with 30 mm water seal
- temporary blanking plate

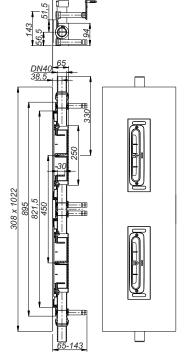
## MATERIAL

polypropylene outlet polyethylene

## FLOW RATE TESTED TO DIN EN 1253 (with 20 mm water over cover plate) Required Dallmer DN 40 0.8 l/s 0.86 l/s

ITEM	DN	PART NO.
drain body DallFlex Duo Plan	DN 40	536501





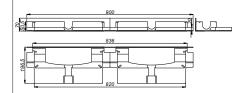
## DALLMER sound-insulating element DallFlex Duo Plan

for use with drain body DallFlex Duo Plan and shower channels CeraWall Duo. Tested to conform to DIN 4109/VDI 4100, certificate P-BA 142/2015 (CeraWall Individual Duo) and P-BA 144/2015 (CeraWall Select Duo).

ITEM PART NO. sound-insulating element DallFlex Duo Plan 539120



sound-insulating element DallFlex Duo Plan



## DALLMER drain body DallFlex Duo vertical

conforming to DIN EN 1253 for installation with shower channels CeraWall Duo. two drain bodies, two outlets DN 50 vertical

## **SPECIFICATION**

- integrated anchors for extra grip in the screed
- flexible sealing collar for secure bonding of under-tile waterproofing
- accessories for sound insulated installation
- sound absorbing and height adjustable levelling legs
- removable trap insert with 50 mm water seal
- temporary blanking plate

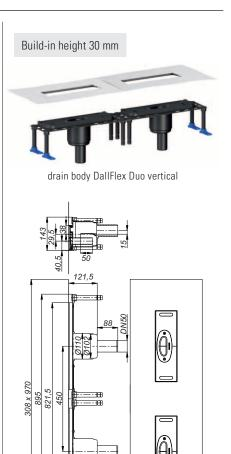
## MATERIAL

polypropylene

# FLOW RATE TESTED TO DIN EN 1253 (with 20 mm water over cover plate) Required DN 50 0.8 l/s 2.35 l/s

	ITEM	DN	PART NO.
<b>3</b>	drain body DallFlex Duo vertical	DN 50	539083

Fire protection system on request.



## Shower channel CeraWall Select Duo

#### DALLMER shower channel CeraWall Select Duo satin stainless steel

for installation with drain body DallFlex Duo, DallFlex Duo Plan and DallFlex Duo vertical. Drainage-strip with engineered precision fall, visibly installed at the junction of wall and floor. Suitable for wall and floor finish 12 to 24 mm (including adhesive).

#### **SPECIFICATION**

- two cover plates
- self-adhesive security tape S 3 with cut-resistant stainless steel mesh and sound insulation
- accessories for installation and positioning
- construction and sealing adhesive
- temporary blanking plate with integated level

#### MATERIAL

1.4301 stainless steel, satin finished

ITEM	LENGTH	PART NO.
shower channel CeraWall Select Duo satin stainless steel	1300 mm	536181
shower channel CeraWall Select Duo satin stainless steel	1400 mm	536198
shower channel CeraWall Select Duo satin stainless steel	1500 mm	536204
shower channel CeraWall Select Duo satin stainless steel	1600 mm	536211
shower channel CeraWall Select Duo satin stainless steel	1700 mm	536228
shower channel CeraWall Select Duo satin stainless steel	1800 mm	536235
shower channel CeraWall Select Duo satin stainless steel	1900 mm	536242
shower channel CeraWall Select Duo satin stainless steel	2000 mm	536259



#### DALLMER shower channel CeraWall Select Duo polished stainless steel

for installation with drain body DallFlex Duo, DallFlex Duo Plan and DallFlex Duo vertical. Drainage-strip with engineered precision fall, visibly installed at the junction of wall and floor. Suitable for wall and floor finish 12 to 24 mm (including adhesive).

#### **SPECIFICATION**

- two cover plates
- self-adhesive security tape S 3 with cut-resistant stainless steel mesh and sound insulation
- accessories for installation and positioning
- construction and sealing adhesive
- temporary blanking plate with integated level

#### MATERIAL

1.4301 stainless steel, mirror polished

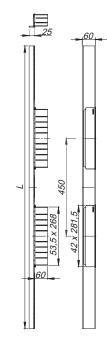
ITEM	LENGTH	PART NO.
shower channel CeraWall Select Duo polished stainless steel	1300 mm	536105
shower channel CeraWall Select Duo polished stainless steel	1400 mm	536112
shower channel CeraWall Select Duo polished stainless steel	1500 mm	536129
shower channel CeraWall Select Duo polished stainless steel	1600 mm	536136
shower channel CeraWall Select Duo polished stainless steel	1700 mm	536143
shower channel CeraWall Select Duo polished stainless steel	1800 mm	536150
shower channel CeraWall Select Duo polished stainless steel	1900 mm	536167
shower channel CeraWall Select Duo polished stainless steel	2000 mm	536174



Please order drain body DallFlex Duo + shower channel CeraWall Select Duo as two separate components.



shower channel CeraWall Select Duo polished stainless steel



## Shower channel CeraWall Select N Duo (natural stone)

#### DALLMER shower channel CeraWall Select N Duo satin stainless steel

for installation with drain body DallFlex Duo, DallFlex Duo Plan and DallFlex Duo vertical. Drainage-strip with engineered precision fall, visibly installed at the junction of wall and floor. Suitable for natural stone floor and wall finish 24 to 32 mm (including adhesive).

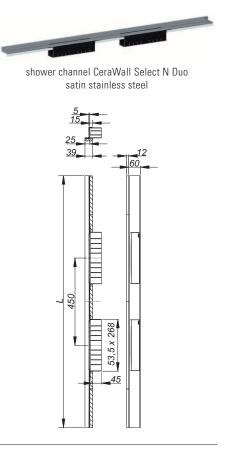
#### **SPECIFICATION**

- two cover plates
- self-adhesive security tape S 3 with cut-resistant stainless steel mesh and sound insulation
- accessories for installation and positioning
- temporary blanking plate with integated level

#### MATERIAL

1.4301 stainless steel, satin finished

ITEM	LENGTH	PART NO.
shower channel CeraWall Select N Duo satin stainless steel	1300 mm	536815
shower channel CeraWall Select N Duo satin stainless steel	1400 mm	536822
shower channel CeraWall Select N Duo satin stainless steel	1500 mm	536839
shower channel CeraWall Select N Duo satin stainless steel	1600 mm	536846
shower channel CeraWall Select N Duo satin stainless steel	1700 mm	536853
shower channel CeraWall Select N Duo satin stainless steel	1800 mm	536860
shower channel CeraWall Select N Duo satin stainless steel	1900 mm	536877
shower channel CeraWall Select N Duo satin stainless steel	2000 mm	536884



#### DALLMER shower channel CeraWall Select N Duo polished stainless steel

for installation with drain body DallFlex Duo, DallFlex Duo Plan and DallFlex Duo vertical. Drainage-strip with engineered precision fall, visibly installed at the junction of wall and floor. Suitable for natural stone floor and wall finish 24 to 32 mm (including adhesive).

#### **SPECIFICATION**

- two cover plates
- self-adhesive security tape S 3 with cut-resistant stainless steel mesh and sound insulation
- accessories for installation and positioning
- temporary blanking plate with integated level

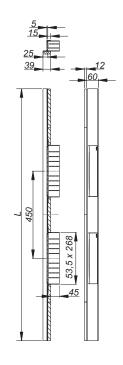
#### MATERIAL

1.4301 stainless steel, mirror polished

ITEM	LENGTH	PART NO.
shower channel CeraWall Select N Duo polished stainless steel	1300 mm	536655
shower channel CeraWall Select N Duo polished stainless steel	1400 mm	536662
shower channel CeraWall Select N Duo polished stainless steel	1500 mm	536679
shower channel CeraWall Select N Duo polished stainless steel	1600 mm	536686
shower channel CeraWall Select N Duo polished stainless steel	1700 mm	536693
shower channel CeraWall Select N Duo polished stainless steel	1800 mm	536709
shower channel CeraWall Select N Duo polished stainless steel	1900 mm	536716
shower channel CeraWall Select N Duo polished stainless steel	2000 mm	536723



shower channel CeraWall Select N Duo polished stainless steel



Ordering CeraWall Select N Duo:

Please order drain body DallFlex Duo + shower channel Cerawall Select N Duo as two separate components.

## Shower channel CeraWall Individual Duo

#### DALLMER shower channel CeraWall Individual Duo

for installation with drain body DallFlex Duo, DallFlex Duo Plan and DallFlex Duo vertical. Concealed channel with integrated fall, for installation at the junction of wall and floor. Suitable for wall and floor finish 12 to 24 mm (includig adhesive).

#### **SPECIFICATION**

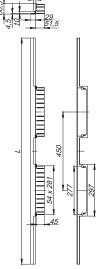
- self-adhesive security tape S 3 with cut-resistant stainless steel mesh and sound insulation
- accessories for installation and positioning
- scriber template
- construction and sealing adhesive
- temporary blanking plate

#### MATERIAL

1.4301 stainless steel

ITEM	LENGTH	PART NO.
shower channel CeraWall Individual Duo	1300 mm	536020
shower channel CeraWall Individual Duo	1400 mm	536037
shower channel CeraWall Individual Duo	1500 mm	536044
shower channel CeraWall Individual Duo	1600 mm	536051
shower channel CeraWall Individual Duo	1700 mm	536068
shower channel CeraWall Individual Duo	1800 mm	536075
shower channel CeraWall Individual Duo	1900 mm	536082
shower channel CeraWall Individual Duo	2000 mm	536099





#### DALLMER cover plate CeraWall Individual Duo

each with two cover plates for shower channel CeraWall Individual Duo.

#### MATERIAL

1.4301 stainless steel

cover plate CeraWall Individual Duo

for flooring with unfinished cut edges (e.g. glazed tiles).

► cover plate CeraWall Individual Duo natural stone

for flooring with polished cut edges or self-colour floor finish (e.g. natural stone, porcelain stoneware tiles).

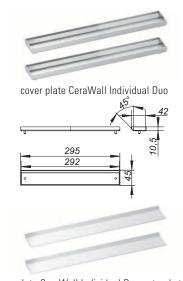
► cover plate CeraWall Individual Duo Design

all-purpose design in stainless steel design, not to be tiled.

ITEM	PART NO.
cover plate CeraWall Individual Duo	535191
cover plate CeraWall Individual Duo natural stone	535184
cover plate CeraWall Individual Duo Design	535092

Ordering CeraWall Individual Duo:

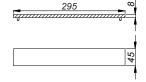
Please order drain body DallFlex Duo + shower channel Individual Duo + cover plate Duo as three separate components.



cover plate CeraWall Individual Duo natural stone



cover plate CeraWall Individual Duo Design



## Shower channel CeraWall Individual N Duo (natural stone)

#### DALLMER shower channel CeraWall Individual N Duo

for installation with drain body DallFlex Duo, DallFlex Duo Plan and DallFlex Duo vertical. Concealed channel with integrated fall, for installation at the junction of wall and floor. Suitable for natural stone floor and wall finish 24 to 32 mm (includig adhesive).

#### **SPECIFICATION**

- self-adhesive security tape S 3 with cut-resistant stainless steel mesh and sound insulation
- accessories for installation and positioning
- scriber template
- temporary blanking plate

#### MATERIAL

1.4301 stainless steel

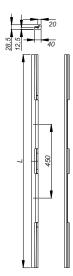
ITEM	LENGTH	PART NO.
shower channel CeraWall Individual N Duo	1300 mm	536310
shower channel CeraWall Individual N Duo	1400 mm	536327
shower channel CeraWall Individual N Duo	1500 mm	536334
shower channel CeraWall Individual N Duo	1600 mm	536341
shower channel CeraWall Individual N Duo	1700 mm	536358
shower channel CeraWall Individual N Duo	1800 mm	536365
shower channel CeraWall Individual N Duo	1900 mm	536372
shower channel CeraWall Individual N Duo	2000 mm	536389



Please order drain body DallFlex Duo  $\pm$  shower channel CeraWall Individual N Duo  $\pm$  cover plate CeraWall Individual Duo as three separate components.



shower channel CeraWall Individual N Duo



## Shower underlay DallFlex Wall

#### DALLMER shower underlay DallFlex Wall

With drain point positioned against the wall for installation with CeraWall und CeraFloor shower channels

Outlet DN 50 horizontal, can be positioned on three sides without tools, with ball-joint, adjustable  $0-15\ degrees$ 

#### **SPECIFICATION**

- DallFlex drain body system as per DIN EN 1253
- flexible sealing collar for secure bonding of under-tile waterproofing
- removable trap insert with 50 mm water seal
- temporary blanking plate
- suitable for wheelchairs if tile size > 5 x 5 cm

#### MATERIAL

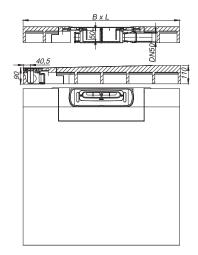
expanded polystyrene (EPS), top side reinforced with glass fibre fabric and lined with waterproof fleece; drain body made of highly impact-resistant polypropylene



ITEM	BxL	DN	PART NO.
shower underlay DallFlex Wall	900 x 900 mm	DN 50	540034
shower underlay DallFlex Wall	1000 x 1000 mm	DN 50	540058
shower underlay DallFlex Wall	1200 x 1200 mm	DN 50	540072
shower underlay DallFlex Wall	900 x 1200 mm	DN 50	540065



shower underlay DallFlex Wall



#### DALLMER sound-insulating shower underlay DallFlex Wall

With drain point positioned against the wall for installation with CeraWall and CeraFloor shower channels.

If installed as per test report, suitable to meet increased sound insulation requirements in accordance with DIN 4109 and VDI 4100.

Outlet DN 50 horizontal, can be positioned on three sides without tools, with ball-joint, adjustable 0-15 degrees

#### **SPECIFICATION**

- DallFlex drain body system as per DIN EN 1253
- flexible sealing collar for secure bonding of under-tile waterproofing
- removable trap insert with 50 mm water seal
- temporary blanking plate
- suitable for wheelchairs if tile size > 5 x 5 cm

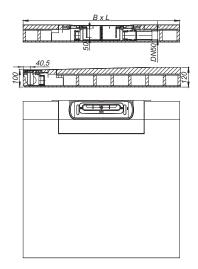
#### MATERIAL



ITEM	BxL	DN	PART NO.
sound-insulating shower underlay DallFlex Wall	900 x 900 mm	DN 50	540249
sound-insulating shower underlay DallFlex Wall	1000 x 1000 mm	DN 50	540256
sound-insulating shower underlay DallFlex Wall	1200 x 1200 mm	DN 50	540263
sound-insulating shower underlay DallFlex Wall	900 x 1200 mm	DN 50	540270



sound-insulating shower underlay DallFlex Wall



## Shower underlay DallFlex Wall/Floor

#### DALLMER shower underlay DallFlex Wall Plan

With drain point positioned against the wall for installation with CeraWall und CeraFloor shower channels

Outlet DN 40 horizontal, can be positioned on three sides without tools, with ball-joint, adjustable 0-15 degrees

#### **SPECIFICATION**

- DallFlex Plan drain body system
- flexible sealing collar for secure bonding of under-tile waterproofing
- removable trap insert with 30 mm water seal
- temporary blanking plate
- suitable for wheelchairs if tile size > 5 x 5 cm

#### MATERIAL

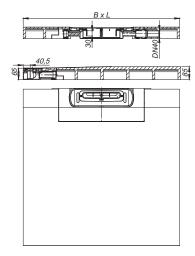
expanded polystyrene (EPS), top side reinforced with glass fibre fabric and lined with waterproof fleece; drain body made of highly impact-resistant polypropylene



ITEM	BxL	DN	PART NO.
shower underlay DallFlex Wall Plan	900 x 900 mm	DN 40	540003
shower underlay DallFlex Wall Plan	1000 x 1000 mm	DN 40	540010
shower underlay DallFlex Wall Plan	1200 x 1200 mm	DN 40	540027
shower underlay DallFlex Wall Plan	900 x 1200 mm	DN 40	540041



shower underlay DallFlex Wall Plan



#### DALLMER shower underlay DallFlex Floor

With drain point positioned near the wall for installation with CeraFloor shower channels. Outlet DN 50 horizontal, can be positioned on three sides without tools, with ball-joint, adjustable 0-15 degrees

#### **SPECIFICATION**

- DallFlex drain body system as per DIN EN 1253
- flexible sealing collar for secure bonding of under-tile waterproofing
- removable trap insert with 50 mm water seal
- temporary blanking plate
- suitable for wheelchairs if tile size > 5 x 5 cm

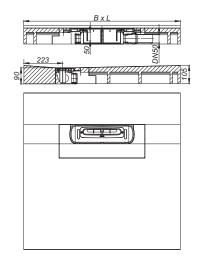
#### MATERIAL



ITEM	BxL	DN	PART NO.
shower underlay DallFlex Floor	900 x 900 mm	DN 50	540126
shower underlay DallFlex Floor	1000 x 1000 mm	DN 50	540140
shower underlay DallFlex Floor	1200 x 1200 mm	DN 50	540157
shower underlay DallFlex Floor	900 x 1200 mm	DN 50	540164



shower underlay DallFlex Floor



## Shower underlay DallFlex Floor

#### DALLMER sound-insulating shower underlay DallFlex Floor

With drain point positioned near the wall for installation with CeraFloor shower channels. If installed as per test report, suitable to meet increased sound insulation requirements in accordance with DIN 4109 and VDI 4100.

Outlet DN 50 horizontal, can be positioned on three sides without tools, with ball-joint, adjustable 0-15 degrees

#### **SPECIFICATION**

- DallFlex drain body system as per DIN EN 1253
- flexible sealing collar for secure bonding of under-tile waterproofing
- removable trap insert with 50 mm water seal
- temporary blanking plate
- suitable for wheelchairs if tile size > 5 x 5 cm

#### MATERIAL

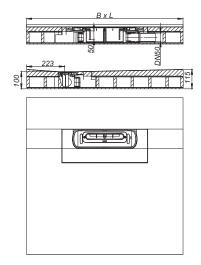
expanded polystyrene (EPS), top side reinforced with glass fibre fabric and lined with waterproof fleece; drain body made of highly impact-resistant polypropylene

FLOW RATE TESTED TO DIN EN 1253 (with 20 mm water over cover plate)			
	Required	Dallmer	
DN 50	0.8 l/s	0.8 l/s	

ITEM	BxL	DN	PART NO.
sound-insulating shower underlay DallFlex Floor	900 x 900 mm	DN 50	540287
sound-insulating shower underlay DallFlex Floor	1000 x 1000 mm	DN 50	540294
sound-insulating shower underlay DallFlex Floor	1200 x 1200 mm	DN 50	540300
sound-insulating shower underlay DallFlex Floor	900 x 1200 mm	DN 50	540317



sound-insulating shower underlay DallFlex Floor



#### DALLMER shower underlay DallFlex Floor Plan

With drain point positioned near the wall for installation with CeraFloor shower channels. Outlet DN 40 horizontal, can be positioned on three sides without tools, with ball-joint, adjustable 0-15 degrees

#### **SPECIFICATION**

- DallFlex Plan drain body system
- flexible sealing collar for secure bonding of under-tile waterproofing
- removable trap insert with 30 mm water seal
- temporary blanking plate
- suitable for wheelchairs if tile size > 5 x 5 cm

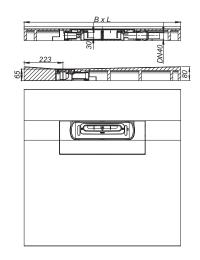
#### MATERIAL

FLOW RATE TESTED TO DIN EN 1253 TAB. 3, (with 20 mm water over cover plate), in conjunction with DIN EN 274					
	Required	Dallmer			
DN 40	0.4 l/s	0.5 l/s			

ITEM	BxL	DN	PART NO.
shower underlay DallFlex Floor Plan	900 x 900 mm	DN 40	540089
shower underlay DallFlex Floor Plan	1000 x 1000 mm	DN 40	540096
shower underlay DallFlex Floor Plan	1200 x 1200 mm	DN 40	540102
shower underlay DallFlex Floor Plan	900 x 1200 mm	DN 40	540119



shower underlay DallFlex Floor Plan



## Shower underlay DallFlex Compact

#### DALLMER shower underlay DallFlex Compact

With drain point positioned centrally for installation with Zentrix und CeraNiveau shower channels

Outlet DN 50 horizontal, can be positioned on three sides without tools, with ball-joint, adjustable 0-15 degrees

#### **SPECIFICATION**

- DallFlex drain body system as per DIN EN 1253
- flexible sealing collar for secure bonding of under-tile waterproofing
- removable trap insert with 50 mm water seal
- temporary blanking plate
- suitable for wheelchairs if tile size > 5 x 5 cm

#### MATERIAL

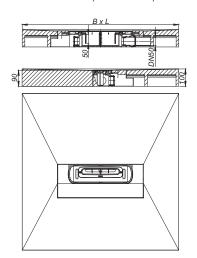
expanded polystyrene (EPS), top side reinforced with glass fibre fabric and lined with waterproof fleece; drain body made of highly impact-resistant polypropylene



BxL	DN	PART NO.
900 x 900 mm	DN 50	540201
1000 x 1000 mm	DN 50	540218
1200 x 1200 mm	DN 50	540225
900 x 1200 mm	DN 50	540232
	900 x 900 mm 1000 x 1000 mm 1200 x 1200 mm	900 x 900 mm DN 50 1000 x 1000 mm DN 50 1200 x 1200 mm DN 50



shower underlay DallFlex Compact



#### DALLMER sound-insulating shower underlay DallFlex Compact

With drain point positioned centrally for installation with Zentrix und CeraNiveau shower channels.

If installed as per test report, suitable to meet increased sound insulation requirements in accordance with DIN 4109 and VDI 4100.

Outlet DN 50 horizontal, can be positioned on three sides without tools, with ball-joint, adjustable 0-15 degrees

#### SPECIFICATION

- DallFlex drain body system as per DIN EN 1253
- flexible sealing collar for secure bonding of under-tile waterproofing
- removable trap insert with 50 mm water seal
- temporary blanking plate
- suitable for wheelchairs if tile size > 5 x 5 cm

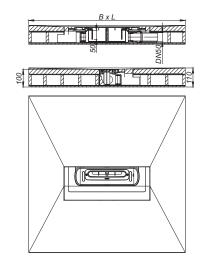
#### MATERIAL



ITEM	BxL	DN	PART NO.
sound-insulating shower underlay DallFlex Compact	900 x 900 mm	DN 50	540324
sound-insulating shower underlay DallFlex Compact	1000 x 1000 mm	DN 50	540331
sound-insulating shower underlay DallFlex Compact	1200 x 1200 mm	DN 50	540348
sound-insulating shower underlay DallFlex Compact	900 x 1200 mm	DN 50	540355



sound-insulating shower underlay DallFlex Compact



## Shower underlay DallFlex Compact

#### DALLMER shower underlay DallFlex Compact Plan

With drain point positioned centrally for installation with Zentrix und CeraNiveau shower channels

Outlet DN 40 horizontal, can be positioned on three sides without tools, with ball-joint, adjustable  $0-15\ degrees$ 

#### **SPECIFICATION**

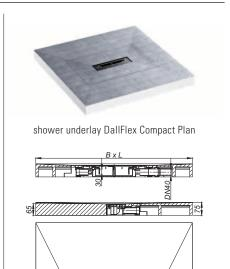
- DallFlex Plan drain body system
- flexible sealing collar for secure bonding of under-tile waterproofing
- removable trap insert with 30 mm water seal
- temporary blanking plate
- suitable for wheelchairs if tile size > 5 x 5 cm

#### MATERIAL

expanded polystyrene (EPS), top side reinforced with glass fibre fabric and lined with waterproof fleece; drain body made of highly impact-resistant polypropylene



ITEM	BxL	DN	PART NO.
shower underlay DallFlex Compact Plan	900 x 900 mm	DN 40	540133
shower underlay DallFlex Compact Plan	1000 x 1000 mm	DN 40	540171
shower underlay DallFlex Compact Plan	1200 x 1200 mm	DN 40	540188
shower underlay DallFlex Compact Plan	900 x 1200 mm	DN 40	540195



#### ${\sf DALLMER}\ sound-insulating\ dry\ fill\ material$

Accessories for DallFlex sound-insulating shower underlay.

Volume			
Shower underlay dimensions	kg	No. of bags	
900 x 900 mm	42.52	2	
900 x 1200 mm	59.64	3	
1000 x 1000 mm	54.58	3	
1200 x 1200 mm	82.49	4	

ITEM	AMOUNT	PART NO.
sound-insulating dry fill material	22.5 kg	540362

### What is included in our offer?

# 100 years of DALLMER 50 years of drainage technology 25 years experience with bonded waterproofing





A promise which you can extend to your customers





## The new Dallmer app for professionals

Our new Dallmer app is ideal for all those who work in building services. It not only offers architects, planners, installers, clients and property owners detailed product information, but also includes a range of useful additional functions.

These include:


- Assembly instructions
- Installation videos
- Catalogues/brochures
- Attractive images
- Search tool and barcode scanner
- News and product innovations

We are here for you:
The DALLMER service hotline

+49 2932 96160 Monday to Thursday: 7.15 a.m. to 5 p.m., Friday: 7.15 a.m. to 2 p.m.

or our British specialist team on

+44 1787 248244 Monday to Friday: 9.00 a.m. to 5 p.m.



Dallmer Ltd. 4 Norman Way Lavenham, Sudbury Suffolk C010 9PY Great Britain T + 49 2932 9616 - 0
F + 49 2932 9616 - 222
E info@dallmer.de
W www.dallmer.de

P + 44 (0) 1787 248 244 F + 44 (0) 1787 248 246 E info@dallmer.com W www.dallmer.com

