


Ecophon FocusTM Fixiform Ds

Ecophon Focus™ Fixiform Ds creates distinct transitions between different ceiling levels to accommodate various ceiling service installations or to offer shape and structure to a room. Tiles are delivered flat and folded to 90 degrees on site before installation.



SYSTEM RANGE



Size, mm	1200x600	XL 1500x600	XL 1900x600	XL 2300x600
T24	•	•	•	•
Thickness	20	20	20	20
Inst. Diagr.	M274	M275	M275	M275







Detail of Focus Fixiform system fold



Focus Fixiform Ds system



Focus Fixiform Ds system upper level

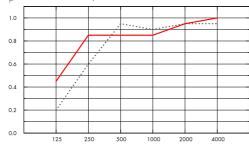


Acoustic

Sound Absorption:

Test results according to EN ISO 354. Classification according to EN ISO 11654.

 $lpha_{\mbox{\tiny D}}$, Practical sound absorption coefficient



Frequency Hz

- ···· Focus Fixiform Ds 20 mm, 75 mm o.d.s.
- Focus Fixiform Ds 20 mm, 200 mm o.d.s.
- o.d.s = overall depth of system

THK	o.d.s. mm		α _{p′} Pr	actical soun	d absorption c	coefficient		$\alpha_{_{\scriptscriptstyle{ m W}}}$	Sound absorption class
mm	0.u.s. IIIIII	125 Hz	250 Hz	500 Hz	1000 Hz	2000 Hz	4000 Hz	o. _w	Sound absorption class
20	<i>7</i> 5	0.20	0.60	0.95	0.90	0.95	0.95	0.90	А
20	200	0.45	0.85	0.85	0.85	0.95	1.00	0.90	A

THK	D_{nfw}	CAC dB
mm	Weighted normalized flanking level difference, ISO 10848-2	Ceiling Attenuation Class, ASTM 1414, ASTM E413
20	24	25



Indoor Air Quality

Certificate / Label	
Eurofins Indoor Air Comfort®	IAC
French VOC	Α
Finnish M1	•









Circularity

Minimum post-consumer recycled content	57%
Recyclability	Fully recyclable



Fire safety

Country	Standard	Class
Europe	EN 13501-1	A2-s1,d0

The glass wool core of the tiles is tested and classified as non-combustible according to EN ISO 1182.



Humidity Resistance

Class C, relative humidity 95% and 30°C, according to EN 13964:2014



Visual appearance

White Frost, nearest NCS colour sample S 0500-N, 85% light reflectance. Gloss < 1.



Cleanability

Daily dusting and vacuum cleaning. Weekly wet wiping.



Accessibility

The panels are demountable via adjacent flat ceiling tiles.



Installation

Installed according to installation diagrams, installation guides and drawing aid. Focus Fixiform Ds is supplied with all necessary installation accessories.



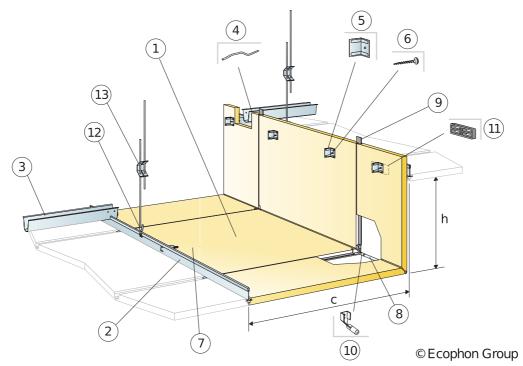
Mechanical properties

Additional live load has to be fixed to the soffit.

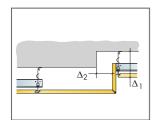


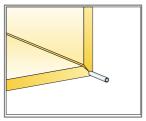
CE

Ecophon ceiling systems are CE marked according to the European harmonized standard EN 13964:2014. CE marked construction products are covered by a Declaration of Performance (DOP) which enables customers and users to easily compare performance of products available on the European market.

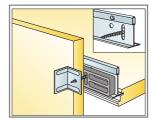


		Size, mm
		1200×600
1	Focus Fixiform Ds (kit)	as required
2	Connect T24 Main runner HD	as required
3	Connect Space bar, installed at 1500 mm centres (max. distance from wall 300 mm)	as required
4	Connect Space bar winch, installed one per joint Main runner/Space bar	as required
5	Angle Bracket Fixiform (included in Fixiform kit)	-
5	Absorber screw metal 50 (included in Fixiform kit)	-
7	Connect Hook (included in Fixiform kit)	-
3	Reinforcement rod (included)	-
	Connect F Spline (included in Fixiform kit)	-
0	Plug for reinforcement rod (included)	-
1	Distance (included in Fixiform kit)	-
2	Connect Hanger clip	1 pcs/hanger
3	Connect Adjustable hanger, installed at 600 mm centres at the level change	1,4/m²
	Δ Min. overall depth of system: 150 mm from upper level	
	δ Min. demounting depth: Individual ceiling tiles are non-demountable	
	Dimension: c=600 mm, h<530 mm	





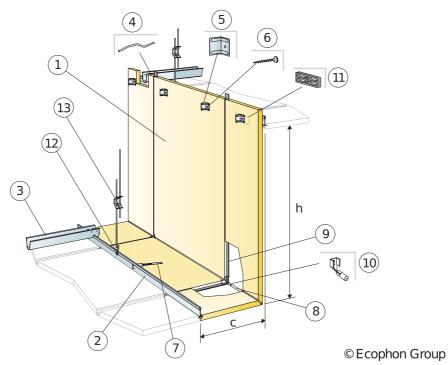




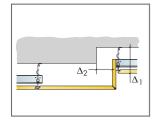
Upper level connection to Main runner

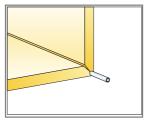


Live load/load bearing capacity

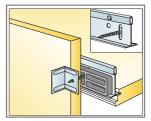


	Size, mm	Size, mm	
	1500×600	1900×600	2300×600
Focus Fixiform Ds XL (kit)	as required	as required	as required
Connect T24 Main runner HD	as required	as required	as required
Connect Space bar, installed at 1500 mm centres (max. distance from wall 300 mm)	as required	as required	as required
Connect Space bar winch, installed one per joint Main runner/Space bar	as required	as required	as required
Angle Bracket Fixiform (included in Fixiform kit)	-	-	-
Absorber screw metal 50 (included in Fixiform kit)	-	-	-
Connect Hook (included in Fixiform kit)	-	-	-
Reinforcement rod (included in Fixiform kit)	-	-	-
Connect F Spline (included in Fixiform kit)	-	-	-
Plug for reinforcement rod (included in Fixiform kit)	-	-	-
Distance (included in Fixiform kit)	-	-	-
Connect Hanger clip	1 pcs/hanger	1 pcs/hanger	1 pcs/hanger
Connect Adjustable hanger, installed at 600 mm centres at the level change	1,4/m²	1,4/m²	1,4/m²
Δ Min. overall depth of system: 150 mm from upper level	-	-	-
δ Min. demounting depth: Individual ceiling tiles are non-demountable	-	-	-
Dimension: c=300 mm, h<1130 mm (XL 1500), h<1530 mm (XL 1900), h<1930 mm (XL 2300)	-		
	Connect T24 Main runner HD Connect Space bar, installed at 1500 mm centres (max. distance from wall 300 mm) Connect Space bar winch, installed one per joint Main runner/Space bar Angle Bracket Fixiform (included in Fixiform kit) Absorber screw metal 50 (included in Fixiform kit) Connect Hook (included in Fixiform kit) Reinforcement rod (included in Fixiform kit) Connect F Spline (included in Fixiform kit) Plug for reinforcement rod (included in Fixiform kit) Distance (included in Fixiform kit) Connect Hanger clip Connect Adjustable hanger, installed at 600 mm centres at the level change \$\Delta \text{Min. overall depth of system: 150 mm from upper level}}\$ \$\Delta \text{Min. demounting depth: Individual ceiling tiles are non-demountable}	Focus Fixiform Ds XL (kir) as required Connect T24 Main runner HD as required Connect Space bar, installed at 1500 mm centres (max. distance from wall 300 mm) as required Connect Space bar winch, installed one per joint Main runner/Space bar Connect Space bar winch, installed one per joint Main runner/Space bar Connect Space bar winch, installed one per joint Main runner/Space bar Connect Space bar winch, installed one per joint Main runner/Space bar Connect Space bar winch, installed one per joint Main runner/Space bar Connect Space bar winch, installed one per joint Main runner/Space bar Connect Space bar winch, installed one per joint Main runner/Space bar Connect Space bar winch, installed one per joint Main runner/Space bar Connect Hook (included in Fixiform kit) Connect Hook (included in Fixiform kit) Connect F Spline (included in Fixiform kit) Connect F Spline (included in Fixiform kit) Connect F Spline (included in Fixiform kit) Connect Honger clip Ipos/hanger Ipos/hanger Ipos/hanger Ipos/hanger clip Ipos/hanger Ipos/hanger Ipos/hanger clip Ipos/hanger I	Focus Fixiform Ds XL (kit) as required as required





The fold is reinforced by a rod



Upper level connection to Main runner

Size, mm	Max live load (N)	Min load bearing capacity (N)
1500x600x20	0	160
1900x600x20	0	160
2300x600x20	0	160

Live load/load bearing capacity