

Ecophon Gedina™ A

Ecophon Gedina™ A has an exposed grid system with each tile individually demountable for easy access to above soffit. Ecophon Gedina™ A is made for applications which require an easy install, suspended ceiling and meet standard functional demands.





SYSTEM RANGE



| Size, mm | | | |
|--------------|------------|----------|-----------|
| | 600x600 | 1200x600 | 1200×1200 |
| Connect T15 | • | • | • |
| Connect T24 | • | • | • |
| Thickness | 15 | 15 | 15 |
| Inst. Diagr. | M118, M237 | M118 | M118 |

© Saint-Gobain Ecophon AB Ecophon Gedina™ A, 2023-02-02









Gedina A tile Section of Ge

Gedina A system

Gedina A tile

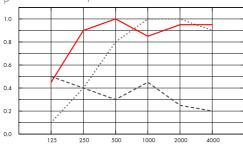
Acoustic



Sound Absorption:

Test results according to EN ISO 354. Classification according to EN ISO 11654.

 $\alpha_{\scriptscriptstyle D}$, Practical sound absorption coefficient



- ···· Gedina A 15 mm, 50 mm o.d.s.
- Gedina A 15 mm, 200 mm o.d.s.
- --- Gedina A/gamma 15 mm, 200 mm o.d.s. o.d.s = overall depth of system

| _ | | |
|-----------|---|---|
| Frequency | Н | ŀ |

| | THK | o.d.s. mm | | $lpha_{ m p'}$ Pro | actical soun | d absorption | coefficient | | . α _w Sound absorption class | |
|-------|-----|--------------|--------|--------------------|--------------|--------------|-------------|---------|---|------------------------|
| | mm | 0.d.s. IIIII | 125 Hz | 250 Hz | 500 Hz | 1000 Hz | 2000 Hz | 4000 Hz | ∞ _w | Sound absorption class |
| - | 15 | 50 | 0.10 | 0.40 | 0.80 | 1.00 | 1.00 | 0.90 | 0.70 | С |
| - | 15 | 200 | 0.45 | 0.90 | 1.00 | 0.85 | 0.95 | 0.95 | 0.95 | А |
| gamma | 15 | 200 | 0.50 | 0.40 | 0.30 | 0.45 | 0.25 | 0.20 | 0.30 | D |

| THK mm | o.d.s. mm | NRC | SAA |
|-----------|-----------|------|------|
| 15 | 50 | 0.80 | 0.80 |
| 15 | 400 | 0.85 | 0.86 |

| THK | AC(1.5) | D _{nfw} | CAC dB |
|-----|---|---|--|
| mm | Articulation Class, ASTM E1111, ASTM E1110 | Weighted normalized flanking level difference, ISO 10848-2 | Ceiling Attenuation Class, ASTM 1414, ASTM E413 |
| 15 | 190 | 19 | 19 |

Indoor Air Quality



| Certificate / Label | 600x600, 1200x600 (NE) | Other formats |
|---------------------------------|---------------------------|------------------|
| Eurofins Indoor Air Comfort® | IAC Gold | IAC |
| French VOC | A+ | А |
| Finnish M1 | | • |







© Saint-Gobain Ecophon AB Ecophon Gedina™ A, 2023-02-02



Environmental Footprint

| | kg CO2 equiv/m² | Life-cycle stages A1 to C4 from EPD, in conformity with ISO 14025 / EN 15804 |
|----------|-----------------|--|
| Gedina A | 2,06 | 14025 / EIN 15004 |



Circularity

| Minimum post-consumer recycled content | 46% |
|--|------------------|
| Recyclability | Fully recyclable |



Fire safety

| Country | Standard | Class | The glass wool core of the tiles is tested and classified as non-combustible according to EN ISO 1182. |
|---------|------------|----------|--|
| Europe | EN 13501-1 | A2-s1,d0 | non-combustible according to LTV 130-1162. |



Humidity Resistance

Class C, RH 95% and 30°C



Visual appearance

White 500, nearest NCS colour sample S 0500-N, 84% light reflectance.



Cleanability

Daily dusting and vacuum cleaning. Weekly wet wiping.



Accessibility

The tiles are easily demountable. Minimum demounting depth according to installation diagrams.



Installation

Installed according to installation diagrams, installation guides and drawing aid. For information regarding minimum overall depth of system see quantity specification.



System weight

The weight of the system (including suspension grid) should be approximately 2.5 kg/m².



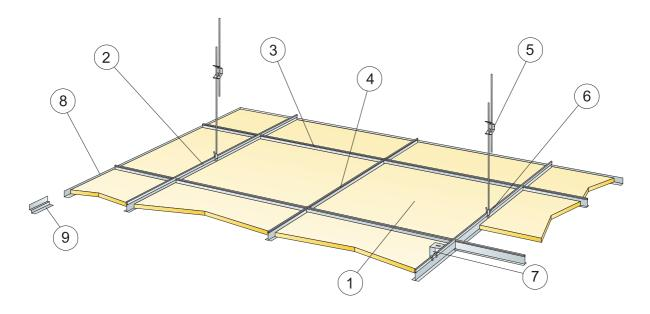
Mechanical properties

See table about Max live load and Min load bearing capacity and Functional demands, Mechanical properties at www.ecophon.com.



CE

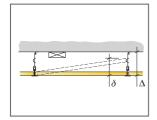
Ecophon ceiling systems are CE marked according to the European harmonized standard EN 13964:2014. CE marked construction products are covered by a Declaration of Performance (DOP) which enables customers and users to easily compare performance of products available on the European market.

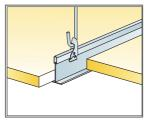


© Ecophon Group

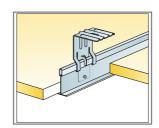
QUANTITY SPECIFICATION (EXCL. WASTAGE)

| | Size, mm | | |
|--|---------------------|-------------|-------------|
| | 600×600 | 1200×600 | 1200×1200 |
| Gedina A | 2,8/m² | 1,4/m² | 0,7/m² |
| Connect T24 or T15 Main runner, installed at 1200 mm centres (max. distance from wall 600 mm, can be extended up to 1200 mm if no live load between Main runner and wall). | 0,9m/m² | 0,9m/m² | 0,9m/m² |
| Connect T24 or T15 Cross tee, L=1200 mm, installed at 600 mm centres | 1,7m/m ² | 1,7m/m² | 0,9m/m² |
| Connect T24 or T15 Cross tee, L=600 mm | 0,9m/m² | - | - |
| Connect Adjustable Hanger, installed at 1200 mm centres (max. distance from wall 600 mm) | 0,7/m² | 0,7/m² | 0,7/m² |
| Connect Hanger Clip (not to be used in swimming hall environments) | 0,7/m² | 0,7/m² | 0,7/m² |
| For direct installation: Connect Direct Bracket, installed at 1200 mm centres | 0,7/m² | 0,7/m² | 0,7/m² |
| Connect Angle Trim, fixed at 300 mm centres | as required | as required | as required |
| Connect Shadow-line Trim, fixed at 300 mm centres | as required | as required | as required |
| Δ Min. overall depth of system, with adjustable hanger: 100 mm, with direct bracket: 50 mm | - | - | - |
| δ Min. demounting depth: 120 mm (130 mm with 1200x1200) | - | - | - |
| For luminaire integration in panels use Connect Bridging | | | |





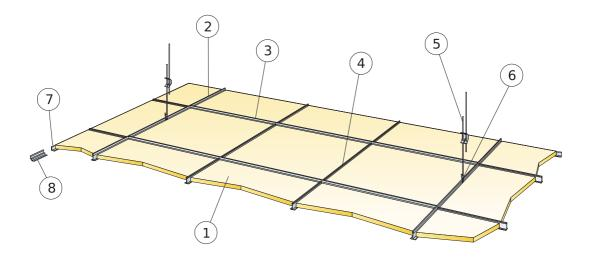
Suspension with adjustable hanger and clip



Suspension with direct bracket

| 500x600x15 | 50 | 160 |
|--------------|----|-----|
| | | |
| 1200x600x15 | 50 | 160 |
| 1200x1200x15 | 50 | 160 |

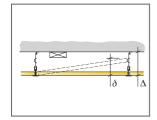
Live load/load bearing capacity

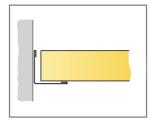


© Ecophon Group

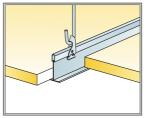
QUANTITY SPECIFICATION (EXCL. WASTAGE)

| 600×600 |
|-------------|
| 2,8/m² |
| 0,56m/m² |
| 1,7m/m² |
| 1,1m/m² |
| 0,46/m² |
| 0,46/m² |
| as required |
| as required |
| |
| |
| |






Straight cut, panel resting on wall trim



Suspension with adjustable hanger and clip



Live load/load bearing capacity