


Ecophon GedinaTM E

Ecophon Gedina™ E has a recessed visible grid and a tegular edge design, creating a ceiling with a shadow effect that accentuates each tile and partially conceals the grid system. For applications which require an easy install, suspended ceiling and meet standard functional demands.



SYSTEM RANGE



Size, mm			
	600x600	1200x600	1200x1200
Connect T15	•	•	
Connect T24	•	•	•
Thickness	15	15	15
Inst. Diagr.	M121, M270, M401	M121, M401	M121

© Saint-Gobain Ecophon AB Ecophon Gedina™ E, 2023-02-02







Section of Gedina E system

Gedina E system

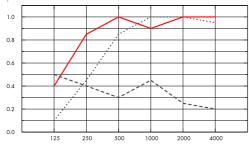
Acoustic



Sound Absorption:

Test results according to EN ISO 354. Classification according to EN ISO 11654, and the single value ratings for Noise Reduction Coefficient, NRC and Sound Absorption Average, SAA according to ASTM C 423.

$lpha_{\scriptscriptstyle D}$, Practical sound absorption coefficient



- ···· Gedina E 15 mm, 60 mm o.d.s.
- Gedina E 15 mm, 200 mm o.d.s.
- --- Gedina E/gamma 15 mm, 200 mm o.d.s.

o.d.s = overall depth of system

Frequency Hz

	THK		THK o.d.s. mm					ď	Sound absorption class	
	mm	0.0.5. 111111	125 Hz	250 Hz	500 Hz	1000 Hz	2000 Hz	4000 Hz	α^{M}	Souria absorption class
-	15	60	0.10	0.45	0.85	1.00	1.00	0.95	0.75	С
-	15	200	0.40	0.85	1.00	0.90	1.00	1.00	1.00	А
gamma	15	200	0.50	0.40	0.30	0.45	0.25	0.20	0.30	D

THK mm	o.d.s. mm	NRC	SAA
15	60	0.85	0.86
15	400	0.85	0.83

THK	AC(1.5)	D_{nfw}	CAC dB
mm	Articulation Class, ASTM E1111, ASTM E1110	Weighted normalized flanking level difference, ISO 10848-2	Ceiling Attenuation Class, ASTM 1414, ASTM E413
15	190	19	19

Indoor Air Quality



Certificate / Label	600x600, 1200x600	Other formats
Eurofins Indoor Air Comfort®	IAC Gold	IAC
French VOC	A+	А
Finnish M1		•







© Saint-Gobain Ecophon AB Ecophon Gedina™ E, 2023-02-02



Environmental Footprint

	kg CO2 equiv/m²	Life-cycle stages A1 to C4 from EPD, in conformity with ISO 14025 / EN 15804
Gedina E	2,62	14023 / EIN 13004



Circularity

Minimum post-consumer recycled content	44%
Recyclability	Fully recyclable



Fire safety

Country	Standard	Class	The glass wool core of the tiles is tested and classified as
Europe	EN 13501-1	A2-s1,d0	non-combustible according to EN ISO 1182.



Humidity Resistance

Class C, relative humidity 95% and 30 $^{\circ}$ C, according to EN 13964:2014



Visual appearance

White 500, nearest NCS colour sample S 0500-N, 84% light reflectance.



Cleanability

Daily dusting and vacuum cleaning. Weekly wet wiping.



Accessibility

The tiles are easily demountable. Minimum demounting depth according to installation diagrams.



Installation

Installed according to installation diagrams, installation guides and drawing aid. For information regarding minimum overall depth of system see quantity specification.



System weight

The weight of the system (including suspension grid) should be approximately 2.5 kg/m².



Mechanical properties

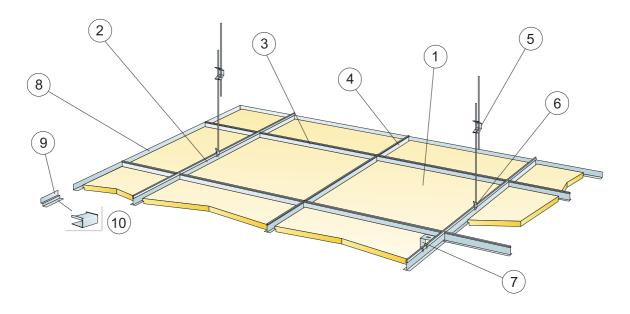
See table about Max live load and Min load bearing capacity and Functional demands, Mechanical properties at www.ecophon.com.



CE

Ecophon ceiling systems are CE marked according to the European harmonized standard EN 13964:2014. CE marked construction products are covered by a Declaration of Performance (DOP) which enables customers and users to easily compare performance of products available on the European market.

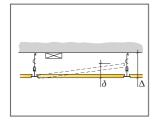
© Saint-Gobain Ecophon AB Ecophon Gedina[™] E, 2023-02-02

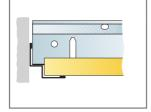


© Ecophon Group

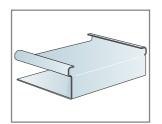
QUANTITY SPECIFICATION (EXCL. WASTAGE)

	Size, mm	Size, mm		
	600×600	1200×600	1200×1200	
1 Gedina E	2,8/m²	1,4/m²	0,7/m²	
2 Connect T24 Main runner, installed at 1200 mm centres (max. distance from wall 600 mm, can be extended up to 1200 between Main runner and wall).	mm if no live load 0,9m/m²	0,9m/m²	0,9m/m²	
3 Connect T24 Cross Tee, L=1200 mm, installed at 600 mm centres	1,7m/m²	1,7m/m²	0,7m/m²	
4 Connect T24 Cross tee, L=600 mm	0,9m/m²	-	-	
5 Connect Adjustable Hanger, installed at 1200 mm centres (max. distance from wall 600 mm)	0,7/m²	0,7/m²	0,7/m²	
5 Connect Hanger Clip (not to be used in swimming hall environments)	0,7/m²	0,7/m²	0,7/m²	
7 For direct installation: Connect Direct Bracket, installed at 1200 mm centres	0,7/m²	0,7/m²	0,7/m²	
8 Connect Angle Trim, fixed at 300 mm centres	as required	as required	as required	
9 Connect Shadow-line Trim, fixed at 300 mm centres	as required	as required	as required	
10 Connect E-plug 0158/0154 (for Connect Shadow-line Trim)	as required	as required	as required	
Δ Min. overall depth of system, with adjustable hanger: 110 mm, with direct bracket: 60 mm.			-	
δ Min. demounting depth: 120 mm (130 mm with 1200x1200)			-	
For luminaire integration in panels use Connect Bridging	-		-	





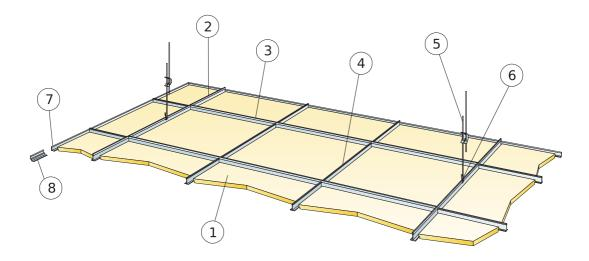
Straight cut, panel resting on shadow-line trim.



Connect E-plug

600x600x15 50 160 1200x600x15 50 160 1200x1200x15 50 160	Size, mm	Max live load (N)	
	600x600x15	50	160
1200x1200x15 50 160	1200x600x15	50	160
	1200x1200x15	50	160

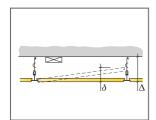
Live load/load bearing capacity




© Ecophon Group

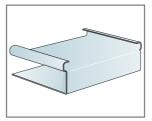
QUANTITY SPECIFICATION (EXCL. WASTAGE)

	Size, mm
	600×600
1 Gedina E	2,8/m²
2 Connect T24 Main runner, installed at 1800 mm centres (max. distance from wall 600 mm, can be extended up to 1200 mm if no live load between Main runner and wall).	0,56m/m²
3 Connect T24 Cross tee, L=1800 mm	1,7m/m²
4 Connect T24 Cross tee, L=600 mm centres	1,1m/m²
5 Connect Adjustable hanger, installed at 1200 mm centres (max. distance from wall 600 mm)	0,46/m²
6 Connect Hanger clip	0,46/m²
7 Connect Angle trim, fixed at 300 mm centres	as required
8 Alt. Connect Shadow-line Trim, fixed c300	as required
Δ Min. overall depth of system, with adjustable hanger: 110 mm, with direct bracket: 60 mm.	-
δ Min. demounting depth: 120 mm	-
For luminaire integration in panels use Connect Bridging	






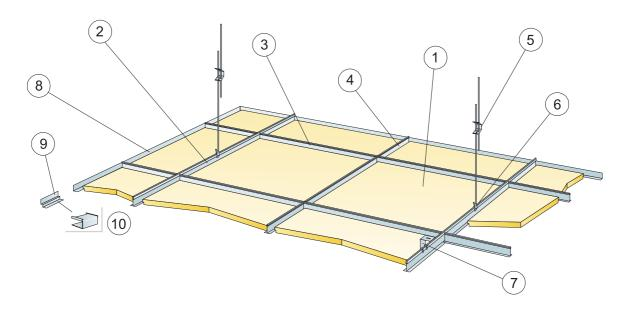
Straight cut, panel resting on shadow-line trim.



Connect E-plug



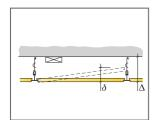
Live load/load bearing capacity

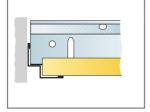


© Ecophon Group

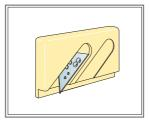
QUANTITY SPECIFICATION (EXCL. WASTAGE)

	Size, mm	
	600×600	1200×600
1 Gedina ET15	2,8/m²	1,4/m²
2 Connect T15 Main runner, installed at 1200 mm centres (max. distance from wall 600 mm, can be extended up to 1200 mm if no live load and wall).	between Main runner 0,9m/m²	0,9m/m²
3 Connect T15 Cross tee, L=1200 mm, installed at 600 mm centres	1,7m/m²	1,7m/m²
4 Connect T15 Cross tee, L=600 mm	0,9m/m²	-
5 Connect Adjustable Hanger, installed at 1200 mm centres (max. distance from wall 600 mm)	0,7/m²	0,7/m²
Connect Hanger Clip (not to be used in swimming hall environments)	0,7/m²	0,7/m²
7 For direct installation: Connect Direct Bracket, installed at 1200 mm centres	0,7/m²	0,7/m²
3 Connect Angle Trim, fixed at 300 mm centres	as required	as required
Connect Shadow-line Trim, fixed at 300 mm centres	as required	as required
Δ Min. overall depth of system, with adjustable hanger: 110 mm, with direct bracket: 60 mm.	-	-
δ Min. demounting depth: 120 mm		-
For luminaire integration in panels use Connect Bridging		









Cutting tool E

Size, mm 600x600x15	Max live load (N) 50	Min load bearing capacity (N) 160
1200x600x15	50	160
1200x600x15	50	160

Live load/load bearing capacity