


Ecophon Master™ Rigid Dp

Ecophon Master™ Rigid Dp is a patented, semiconcealed grid system for use when a lockable, impact resistant system is required. Features a reinforced sandwich construction. For classrooms or other spaces that require good acoustics and speech intelligibility, and can also be demounted.



SYSTEM RANGE



Size, mm		
	600x600	1200x600
Extra Bass	•	•
T24	•	•
Thickness	20	20
Inst. Diagr.	M318EB, M319	M318EB, M319



Master Rigid Dp tile



Section of Master Rigid Dp system with Connect T24



Master Rigid Dp system with Connect

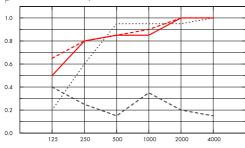
Acoustic



Sound Absorption:

Test results according to EN ISO 354. Classification according to EN ISO 11654.

$lpha_{\scriptscriptstyle D}$, Practical sound absorption coefficient



- Master Rigid Dp 20 mm, 65 mm o.d.s.
- Master Rigid Dp 20 mm, 200 mm o.d.s.
- --- Master Rigid Dp 20 mm + Extra Bass 50 mm, 200 mm o.d.s.
- --- Master Rigid Dp gamma 20 mm, 200 mm o.d.s. o.d.s = overall depth of system

Frequency Hz

	THK	. d		α _p , Pra	ctical sound	d absorption	coefficient		. α,,	Sound absorption class
	mm	o.d.s. mm	125 Hz	250 Hz	500 Hz	1000 Hz	2000 Hz	4000 Hz	$\alpha_{\rm w}$	Sound absorption class
-	20	65	0.20	0.60	0.95	0.95	0.95	1.00	0.90	А
-	20	200	0.50	0.80	0.85	0.85	1.00	1.00	0.90	А
+ Extra Bass	70	200	0.65	0.80	0.85	0.90	1.00	1.00	0.90	А
gamma	20	200	0.40	0.25	0.15	0.35	0.20	0.15	0.20	E

Indoor Air Quality










Environmental Footprint



Life-cycle stages A1 to C4 from EPD, in conformity with ISO 14025 / EN 15804



Circularity

Minimum post-consumer recycled content	55%
Recyclability	Fully recyclable



Fire safety

Country	Standard	Class
Europe	EN 13501-1	A2-s1,d0

The glass wool core of the tiles is tested and classified as non-combustible according to EN ISO 1182.



Humidity Resistance

Class C, relative humidity 95% and 30°C, according to EN 13964:2014



Visual appearance

White Frost, nearest NCS colour sample S 0500-N, 85% light reflectance. Gloss < 1.



Cleanability

Daily dusting and vacuum cleaning. Weekly wet wiping.



Accessibility

The tiles are secured in the grid, but demountable. Minimum demounting depth according to installation diagrams.



Installation

Installed according to installation diagrams, installation guides and drawing aid. For information regarding minimum overall depth of system see quantity specification.



System weight

The weight of the system (including suspension grid and Extra Bass) should be approximately 4 kg/m^2 .



Mechanical properties

See table regarding the min- and max- load bearing capacities and functional demands.



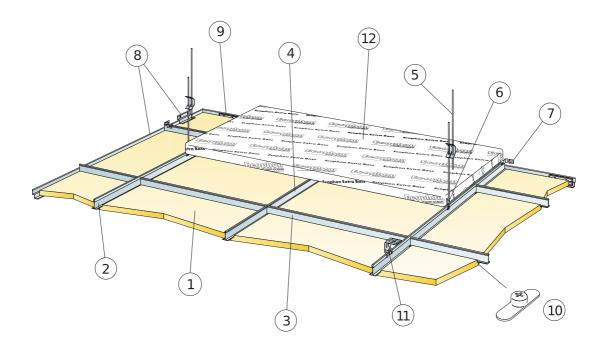
Impact Resistance





CE

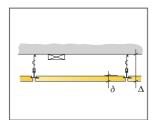
Ecophon ceiling systems are CE marked according to the European harmonized standard EN 13964:2014. CE marked construction products are covered by a Declaration of Performance (DOP) which enables customers and users to easily compare performance of products available on the European market.



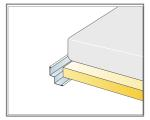
© Ecophon Group

QUANTITY SPECIFICATION (EXCL. WASTAGE)

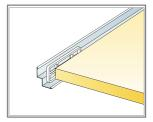
	Size, mm	Size, mm	
	600×600	1200×600	
1 Master Rigid Dp	2,8/m²	1,4/m²	
2 Connect T24 Main runner, installed at 1200 mm centres (max. distance from wall 600 mm, can be extended up to 1200 mm if no live load between Main runner and wall).	0,9m/m²	0,9m/m²	
3 Connect T24 Cross tee, L=1200 mm, installed at 600 mm centres	1,7m/m²	1,7m/m²	
4 Connect T24 Cross tee, L=600 mm	0,9m/m²	-	
5 Connect Adjustable Hanger, installed at 1200 mm centres [max. distance from wall 600 mm]	0,7/m²	0,7/m²	
6 Connect Hanger Clip (not to be used in swimming hall environments)	0,7/m²	0,7/m²	
7 Connect Wall bracket for T-profiles(For every suspended row of main runner and every second row of cross tee)	as required	as required	
8 Connect Shadow-line trim, fixed at 300 mm centres	as required	as required	
9 Connect Wall spacer 5	1/cut tile with one bearing edge	2/cut tile with one bearing edge	
10 Connect Panel lock Dp	1/panel	2/panel	
11 For direct installation: Connect Direct bracket, installed at 1200 mm centres	0,7/m²	0,7/m²	
12 Extra Bass (1200x600x50 mm)	0,7/m²	0,7/m²	
Δ Min. overall depth of system: 115 mm			
δ Min. demounting depth: 20 mm (tiles without Extra Bass above)			
For luminaire integration in panels use Connect Bridging			



See Quantity specification



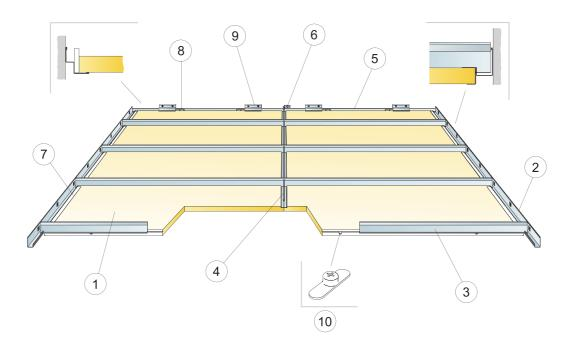
Wall connection with Connect Shadow-line



Connect Wall spacer 5 for locking of the perimeter tile

Size, mm	Max live load (N)	Min load bearing capacity (N)
600x600x20	50	160
1200x600x20	50	160

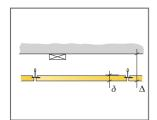
Live load/load bearing capacity



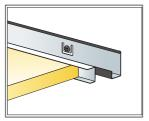
© Ecophon Group

QUANTITY SPECIFICATION (EXCL. WASTAGE)

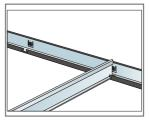
		Size, mm	
		600×600	1200×600
1	Master Rigid Dp	2,8/m²	1,4/m²
2	Connect Modular Wall trim	as required	as required
3	Connect T24 Corridor profile	as required	as required
4	Connect T24 Cross tee, L=600 mm	0,9m/m²	
5	Connect Shadow-line trim, fixed at 300 mm centres	as required	as required
6	Connect Wall bracket for T-profiles	2 /row of cross tee	
7	Connect Edge cover Dp / Cover trim Dp/Dg	as required	as required
8	Connect Wall spacer 5	1/cut tile with one bearing edge	2/cut tile with one bearing edge
9	Connect Shadow-line trim, fixed at 300 mm centres	as required	as required
10	Connect Panel lock Dp	1/panel	2/panel
	Δ Min. overall depth of system: 115 mm		
	δ Min. demounting depth: 20 mm		
	For luminaire integration in panels use Connect Bridging		



See Quantity specification



Tile and Connect Cover trim Dp/Dg



Corridor profile positioned by Modular wall trim

Size, mm	Max live load (N)	Min load bearing capacity (N)
600x600x20	0	-
1200x600x20	0	-

Live load/load bearing capacity